Length-Weight Relationships, Condition Factor and Morphometric Characteristics of Schizothoracinae from Neelum and Jhelum Rivers of Azad Jammu and Kashmir, Pakistan

Tasleem Akhtar^{1, 2}, Ghazanfar Ali^{1,*} and Nuzhat Shafi²

¹Department of Biotechnology, University of Azad Jammu and Kashmir, Muzaffarabad ²Department of Zoology, University of Azad Jammu and Kashmir, Muzaffarabad

ABSTRACT

The morphometrics, length-weight relationships and condition factor are presented for commercially important Schizothoracinae from Neelum and Jhelum rivers during 2015-2016. In the present study, four species of *Schizothorax* had been found, in which three species were already reported (*S. esocinus, S. plagiostomus* and *S. progastus*) and one new species (*S. niger*) was found first time in AJK. One hundred and fifty-nine specimens of *S. plagiostomus*, 74 specimens of S. esocinus, 21 specimens of *S. progastus* and 8 specimens of *S. niger* were taken for the study. The maximum snout length, eye diameter, length of lateral line, head length, dead depth and pre anal length were observed in *S. niger* followed by *S. esocinus* and two other species. Overall value of "b' fluctuated from 1.183 to 2.711 which did not follow the cube law (b=3) and indicated the negative allometric (b<3) growth pattern. Studies on condition factor (K) of Schizothorax species revealed the lowest values. High pollution load and environmental stress on these species seems to be very high and not led to the ideal growth pattern. It is concluded that, the fish is under the physiological stress and it is very essential for fishery managers to impose adequate regulations for sustainable fishery management and conservation in this state of Pakistan, in which most of population depend upon fish resources. No information regarding LWRs and morphometric measurements of *S. progastus* and *S. niger* was available in Fish Base.

INTRODUCTION

any freshwater fish species are currently threatened M by direct and indirect influence of human activities, such as habitat destruction and fragmentation (Mir et al., 2013). Construction of dams across rivers in particular affects fish movements, which may restrict the gene flow and lead to differentiation of populations (Meldgaard et al., 2003). The anthropogenic disturbances are likely to alter the genetic diversity within populations and genetic differentiation between populations (Yamamoto et al., 2004). The long-term isolation of populations and interbreeding can lead to morphometric variations between populations, and this morphometric variation can provide a basis for population differentiation. Morphometric differences among stocks of a species are recognized as an important tool for evaluating the population structure and as a basis for identifying stocks (Turan, 1999).

Morphological characters useful in identification include shape of head, position and shape of the mouth,



Article Information Received 02 September 2018 Revised 04 March 2019 Accepted 03 May 2019 Available online 07 July 2020

Authors' Contribution TA and GA designed the experiments, analyzed the data and wrote the manuscript. TA conducted the experiments. NS helped in sample collection.

Key words Co-efficient of correlation, LWR, Morphometrics, Schizothoracinae, Wellbeing of fish

size and number of scales and gill rakers (Jhingran, 1991). Morphological variation in fishes may provide a good record of short-term population structuring. It is often environmentally induced for aquatic environments can exhibit great spatial or temporal variability in both abiotic and biotic habitat parameters (Langerhans *et al.*, 2003; Langerhans *et al.*, 2007). There are many well documented studies that provide evidence for stock discrimination based on traditional morphometric characters (Quilang *et al.*, 2007; Więcaszek *et al.*, 2007; Bektas and Belduz, 2009). However, a new system of morphometric measurements called the truss network system, constructed with the help of landmark points, has been increasingly used for stock identification (Mir *et al.*, 2013).

Like the other morphological characteristics, the LWR could be used for the taxonomic differentiation and different developmental events such as onset of maturity, metamorphosis and growth (Thomas *et al.*, 2003). It can also be used to create an equation to quantify the total fish landed and compare the different population in a specific area (Singh *et al.*, 2011). LWR is helpful in fish biology in numerous ways: to calculate the total fish weight from its length, to estimate the condition factor, life history and morphometric characters of different populations (Sani *et*

Corresponding author: ali.phd.qau@gmail.com
 0030-9923/2021/0001-0001 \$ 9.00/0

Copyright 2021 Zoological Society of Pakistan

al., 2010) and to study the allometric changes (Teixeira de Mello *et al.*, 2006).

Moreover, the weight-length relationship improves the information about the history of commercially valuable fishes, thus enhance the knowledge of conservation and management. Fulton's condition factor (Kn) is generally used in fisheries science to describe the condition of fish by calculating the weight-length relationship (Froese, 2006). The state of sexual maturity, age, sex, and the availability of food sources in fish species were indicated by different values in K (Anibeze, 2000). The LWR is also very essential component of Fish Base (Froese and Pauly, 2012). Additionally, it also provides useful information of environmental and climate changes, and variation in practices of human survival. A lot of LWR data is available for European and North American freshwater fishes, but are lacking for most tropical and sub-tropical fish species (Dubey et al., 2012; Mir et al., 2012).

Family Cyprinidae, genus Schizothorax locally known as snow trout is abundant in the Rivers and streams of the Himalaya and Central Asia (Mir *et al.*, 2012). Schizothorax species are the endemic carps of Neelum and Jhelum Rivers of Azad Jammu and Kashmir, Pakistan. Genus Schizothorax in these rivers was represented by four species i.e., *S. plagiostomus*, *S. esocinus*, *S. niger* and *S. progastus*. It is highly preferred by the local masses because of its food value and taste that fetches high market price (Akhtar *et al.*, 2016).

LWR have been extensively studied across the world (Bhat *et al.*, 2010; Drouineau *et al.*, 2010; Shadi *et al.*, 2011; Dar *et al.*, 2012; Sarkar *et al.*, 2012; Mir *et al.*, 2012). In Azad Jammu and Kashmir, there is inadequate study on LWRs and condition factor of snow trouts fishes a recent contribution of Akhtar *et al.* (2016) is available on LWR, condition factor and sex ratio of only *S. plagiostomus* from River Neelum and Jhelum of Kashmir. Moreover, there is no information about morphometrics, LWR and wellbeing of other Schizothorax species from River Neelum and Jhelum of AJK therefore, taking into consideration of above facts, the current study was conducted to establish the growth pattern, general condition and morphometrics of these species from natural habitat for conservation and assessment.

MATERIALS AND METHODS

Ethical statement

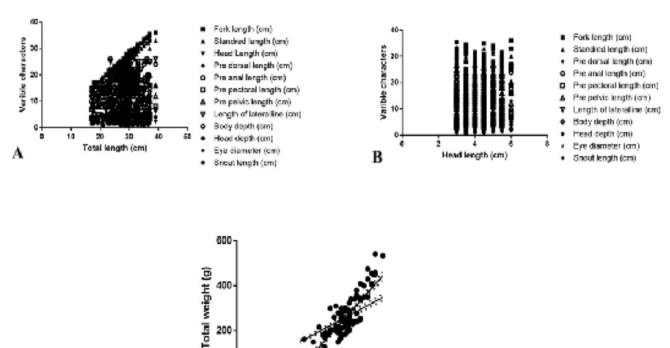
All animal experimental procedures were conducted in accordance with local and international regulations. The international regulation is the Wet op de dierproeven (Article 9) of Dutch Law (International). Sample collection

Current study estimates the weight-length relationship, condition factor and morphometric characteristics of four endemic Schizothorax species from river Neelum and Jhelum of AJK, Pakistan during 2015 to 2016. The fish samples were randomly collected by local fisherman from River Jhelum and Neelum, Muzaffarabad (from Ghori to Kohala) with GPS coordinates viz. river Neelum (Ghori, 34°26'47.1"N 73°30'38.9"E; Challah Bandi, 34°23'03.0"N 73°27'53.8"E) and river Jhelum (Airport, 34°19'46.3"N 73°30'44.8"E; Garhi Dupatta, 34°14'05.7"N 73°36'31.6"E; Domail, 34°21'14.6"N 73°28'03.8"E; Chatter, 34°20'13.8"N 73°27'10.8"E; Ambore, 34°19'50.3"N 73°27'57.1"E; Chatter Kalass, 34°12'25.1"N 73°29'50.8"E; Kohala, 34°05'48.2"N 73°29'52.0"E) from 2014 to 2015.

The collection points in the study were not part of any reserve forests, protected area, and national park. All the fish samples were carefully handled to avoid the damages during studies. The Board of Advanced Studies and Research, University of Azad Jammu and Kashmir, Muzaffarabad permit to conduct this study in Jhelum and Neelum Rivers of Muzaffarabad city. No specific permission was required for collection sites and the collected fish samples were anesthetized by immersion in 1% benzocaine in water and euthanized by benzocaine excess. The labeled samples were packed in polyethylene bags and brought back to the Laboratory of Molecular Genetics, University of Azad Jammu and Kashmir for further research analysis. After analysis, voucher specimens were kept in 70% ethanol and stored in Zoological museum hall of the University of Azad Jammu and Kashmir, Pakistan. The collected voucher specimen were recognized according to Jayaram (1999) identification key. The S. plagiostomus has a suctorial mouth and the body is uniformaly silvery without any black spot. The dorsal fin of S. plagiostomus is inserted nearer to the tip of snout than caudle fin base. The phenotypic characters of S. progastus are similar to S. plagiostomus but, the dorsal fin is inserted midway between the tip of snout and caudle fin base. The S. niger; has a mouth horse-shoe shaped. Its lips are rounded and fleshy and the body is much darker in color. In S. esocinus, the mouth is not sectorial while, the lips are soft and pointed. The cleft of mouth is deep while, the side and back of the body have the small irregular spots. These species were also identified by Akhtar and Ali (2016) through molecular DNA barcoding, and barcode of life data system search engine (BOLD). After removing the excess water on the specimens by pressing with blotting paper, the weight and length measurements were taken at the site using measuring scale (accuracy of 0.1cm) and digital weighing balance (accuracy of 0.01g), respectively.

Table I. Estimated parameters of the length-weight relationships for Schizothorax species in Neelum and J	helum
Rivers of Azad Jammu and Kashmir.	

Species name	Number	Length	(cm)	Weight (g)			
		Min-Max	Mean± SD	Min-Max	Mean± SD		
S. plagiostomus	159	17-39	28.35±4.83	50.5-542	245.59±103.29		
S. esocinus	74	13-36	27.29±4.84	50-554	258.03±89.66		
S. progastus	21	24-39	30.85±3.93	163-534	274.26±74.49		
S. niger	8	23-38	29.37±4.72	175-520	257.12±113.83		



C 0 10 20 30 40 50 C Total fish length (cm)

Fig. 1. Relationship of various morphometric measurements compared with total length (A) head length (B) and weight length relationship (C) of *S. plagiostomus*.

Length-weight relationship of four fish species was examined by evaluating weight and length of fish specimens collected from River Neelum and Jhelum Muzaffarabad. The correlation between these parameters were assembled by following the equation of Froese (2006). W= a L^b Where, W= weight of fish (g), L=length of fish (cm), a= constant and b= an exponent. This equation was converted into logarithmic form gives a straight line relationship graphically. Log W= Log a + b Log L Through condition factor, the fitness and general wellbeing of fish was calculated based on the statement that heavier fish of a given length are in better condition (Mir *et al.*, 2012). The condition factor was calculated by following Fulton (1904) equation.

K= W*100/L³ Where, W= weight (g), L= length (cm) and 100 is a factor to bring the value of K near unity. The morphometric correlation coefficient (r), regression coefficients (a and b) between TL, HL with rest of the body parameters was calculated using Graph Pad Prism for Windows (version 5.03) and also used to plot graphs.

Independent	Dependent	P values								
variable	variable	S. plagiostomus	S. esocinus	S. niger	S. progastus					
Total length (TL)	Fork length	< 0.0001(****)	< 0.0001(****)	< 0.0001(****)	< 0.0001(****)					
	Standard length	< 0.0001(****)	< 0.0001(****)	< 0.0001(****)	< 0.0001(****)					
	Head length	< 0.0001(****)	0.2187(ns)	0.6578(ns)	0.1732(ns)					
	Max. body depth	< 0.0001(****)	0.4353(ns)	0.8952(ns)	0.5616(ns)					
	Pre dorsal length	< 0.0001(****)	0.0917(ns)	0.7582(ns)	0.7381(ns)					
	Pre pectoral length	< 0.0001(****)	0.0049(**)	0.8971(ns)	0.7230(ns)					
	Pre pelvic length	< 0.0001(****)	0.0010(**)	0.8269(ns)	0.5613(ns)					
	Pre anal length	< 0.0001(****)	< 0.0001(****)	0.7758(ns)	0.6346(ns)					
	Snout length	0.8823(ns)	0.6914(ns)	0.2185(ns)	0.0121(*)					
	Eye diameter	0.4952(ns)	0.3067(ns)	0.5589(ns)	0.6224(ns)					
	Length of lateral line	< 0.0001(****)	< 0.0001(****)	0.7048(ns)	0.6606(ns)					
	Head depth	< 0.0001(****)	0.5774(ns)	0.5264(ns)	0.3295(ns)					
Head length (HL)	Fork length	< 0.0001(****)	0.2671(ns)	0.6565(ns)	0.1574(ns)					
	Standard length	< 0.0001(****)	0.2671(ns)	0.5800(ns)	0.1574(ns)					
	Max. body depth	< 0.0001(****)	0.2671(ns)	0.0185(*)	0.1942(ns)					
	Pre dorsal length	< 0.0001(****)	0.2671(ns)	0.2085(ns)	0.0743(ns)					
	Pre pectoral length	0.0474(*)	0.2671(ns)	0.2938(ns)	0.5264(ns)					
	Pre pelvic length	0.0416(*)	0.2671(ns)	0.3485(ns)	0.4003(ns)					
	Pre anal length	< 0.0001(****)	0.2671(ns)	0.3011(ns)	0.1217(ns)					
	Snout length	0.0002(***)	0.2671(ns)	0.8374(ns)	0.4800(ns)					
	Eye diameter	0.1035 (ns)	0.2671(ns)	0.9457(ns)	0.9999(ns)					
	Length of lateral line	< 0.0001(****)	0.2671(ns)	0.2805(ns)	0.0167(*)					
	Head depth	< 0.0001(****)	0.2671(ns)	0.0240(*)	0.0086(**)					

Table II. The significant correlation of various morphometric parameters with TL and HL in the four Schizothorax species.

Significant (alpha = 0.05); ns: non-significant.

RESULTS

Overall, 262 length-weight relationships, condition factor and morphometric characteristics referring to four Schizothorax fish species from rivers of Azad Jammu and Kashmir, Muzaffarabad. *S. plagiostomus* was the most dominant fish in the Rivers Neelum and Jhelum, followed by *S. esocinus* and *S. progastus* while, we received the low catch of the *S. niger* from the study area during our whole collection.

A total of 159 specimens of *S. plagiostomus* were collected randomly from these rivers which ranged in total length from 17 to 39 cm and in total weight from 50.5 to 542 g (Table I). The total length was 1.08 times the fork length, 1.18 times the standard length, 2.19 times the pre-dorsal length, 1.55 times the pre-anal length, 2.99 times the pre-pectoral length, 2.15 times the pre-pelvic

length, 1.52 times the length of lateral line, 5.22 times the total body depth, 6.80 times the head length, 7.31 times the head depth, 14.83 times the eye diameter and 15.44 times the snout length. All these parameters recorded significant positive relationship (P < 0.001) with the total length except the eye diameter and snout length. These two parameters show non-significant relationship with the total length (Table II; Fig. 1A).

The head length was 0.15 times the fork length, 0.17 times the standard length, 0.32 times the pre-dorsal length, 0.22 times the pre-anal length, 0.43 times the pre-pectoral length, 0.31 times the pre-pelvic length, 0.22 times the length of lateral line, 0.76 times the total body depth, 1.07 times the head depth, 2.17 times the eye diameter and 2.27 times the snout length. All these parameters recorded significant positive relationship with the head length while, the eye diameter show non-significant relationship with

Independent	Dependent variable	S. plagiostomus		S. esocinus			S. niger			S. progastus			
variable		a	b	r	a	b	r	a	b	r	a	b	r
Total length (TL)	Fork length	-1.86	0.987	0.994	-1.277	0.965	0.994	-1.151	0.972	0.996	-1.603	0.982	0.995
	Standard length	-3.59	0.972	0.989	-3.062	0.960	0.993	-3.39	0.972	0.994	-3.603	0.982	0.994
	Head length	2.58	0.056	0.350	3.446	0.021	0.144	5.240	0.031	0.186	2.171	0.064	0.333
	Max. body depth	1.23	0.148	0.387	4.635	0.033	0.092	7.255	0.023	0.056	6.273	0.061	0.148
	Pre dorsal length	4.30	0.305	0.510	10.20	0.110	0.197	11.82	0.065	0.130	12.27	0.049	0.073
	Pre pectoral length	-0.359	0.347	0.401	2.211	0.275	0.323	9.210	0.047	0.054	9.376	0.077	0.072
	Pre pelvic length	3.34	0.346	0.394	4.312	0.309	0.373	13.73	0.088	0.092	14.88	0.139	0.135
	Pre anal length	5.38	0.455	0.594	7.496	0.380	0.502	18.33	0.073	0.120	13.49	0.101	0.095
	Snout length	1.88	-0.001	0.011	1.647	0.006	0.120	4.574	0.066	0.048	3.206	0.045	0.532
	Eye diameter	1.67	0.008	0.053	1.367	0.021	0.046	4.388	0.059	0.244	1.433	0.016	0.138
	Length of lateral line	3.48	0.531	0.645	8.716	0.352	0.448	18.99	0.099	0.160	12.73	0.122	0.106
	Head depth	2.21	0.400	0.340	3.593	0.011	0.065	1.992	0.074	0.264	5.371	0.057	0.263
Head length	Fork length	17.62	2.041	0.327	21.56	0.873	0.130	32.11	0.084	0.187	21.93	1.629	0.319
(HL)	Standard length	15.79	1.964	0.318	19.30	0.959	0.144	31.13	0.350	0.232	19.93	1.629	0.318
	Max. body depth	-0.124	1.332	0.554	5.793	0.057	0.022	-1.972	1.979	0.794	7.000	0.628	0.295
	Pre dorsal length	6.321	1.585	0.424	13.88	0.167	0.043	7.357	1.483	0.498	16.48	1.379	0.397
	Pre pectoral length	5.905	0.853	0.157	10.16	0.106	0.018	-1.566	2.175	0.425	10.34	0.807	0.146
	Pre pelvic length	9.441	0.887	0.161	13.25	0.121	0.021	1.776	2.168	0.383	14.86	1.029	0.193
	Pre anal length	10.01	1.979	0.413	15.10	0.688	0.137	13.99	1.510	0.419	24.54	1.900	0.348
	Snout length	0.841	0.238	0.289	2.033	0.048	0.047	2.927	0.069	0.873	2.107	0.071	0.163
	Eye diameter	1.373	0.129	0.129	1.826	0.029	0.024	2.444	0.041	0.280	1.929	0.091	0.012
	Length of lateral line	10.31	1.972	0.382	18.43	0.021	0.003	14.19	1.608	0.435	29.32	0.071	0.515
	Head depth	2.210	0.399	0.339	4.100	0.044	0.035	-1.392	1.294	0.774	6.214	0.628	0.557

Table III. Correlation coefficient (r) and regression coefficients (a & b) of various morphometric parameters with TL and HL in the four Schizothorax spp.

the head length (Table III) (Fig. 1B). The length-weight relationship in the fish was represented by the equation; Log W = -3.08 + 1.301 Log L (Fig. 1C)

The condition factor (Kn) of *S. plagiostomus* was also calculated as 0.87 in current study. Seventy four specimens of *S. esocinus* having total length from 13 to 36 cm and total weight from 50 to 454.5 g were collected during current study. The total length was 1.09 times the fork length, 1.19 times the standard length, 2.06 times the pre-dorsal length, 1.52 times the pre-anal length, 2.8 times the pre-pectoral length of lateral line, 4.71 times the total body depth, 6.78 times the head length, 8.39 times the snout length. Fork length, standard length, pre pectoral length, the eye diameter and 14.9 times the snout length. Fork length, pre anal length and length of lateral line show the significant positive relationship while, the rest of parameters show the non-

significant relationship with total length (Fig. 2A).

Head length was 0.16 times the fork length, 0.17 times the standard length, 0.30 times the pre-dorsal length, 0.22 times the pre-anal length, 0.41 times the pre-pectoral length, 0.31 times the pre-pelvic length, 0.21 times the length of lateral line, 0.79 times the total body depth, 1.23 times the head depth, 2.05 times the eye diameter and 2.19 times the snout length. All these parameters recorded non-significant relationship with the head length (Fig. 2B). The length-weight relationship in *S. esocinus* was represented by the equation

Log W = -1.661+1.183 Log L (Fig. 2C). While, condition factor (Kn) of *S. esocinus* was 0.839

S. progastus was represented by 21 specimens which ranged in length from 24–39 cm and in weight from 163 to 534 g. Statistical analysis of the data revealed that the total length was 1.07 times the fork length, 1.15 times the standard length, 2.87 times the pre-dorsal length, 1.85

times the pre-anal length, 2.42 times the pre-pectoral length, 2.91 times the pre-pelvic length, 1.86 times the length of lateral line, 4.07 times the total body depth, 7.40 times the head length, 8.59 times the head depth, 16.60 times the eye diameter and 16.23 times the snout length. Fork length, standard length, and snout length show the significant positive relationship while, the rest of all the parameters show the non-significant relationship with total length (Fig. 3A).

Similarly, head length was 0.14 times the fork length, 0.15 times the standard length, 0.38 times the predorsal length, 0.25 times the pre-anal length, 0.59 times the pre-pectoral length, 0.39 times the pre-pelvic length, 0.25 times the length of lateral line, 0.95 times the total body depth, 1.16 times the head depth, 2.16 times the eye diameter and 2.19 times the snout length. The length of lateral line and head depth show the significant positive relationship while, rest of all the parameters show the nonsignificant relationship with head length. (Fig. 3B). The length-weight relationship in *S. progastus* was represented by the equation Log W = -2.081+2.50 Log L (Fig. 3C). The condition factor of *S. progastus* was 0.826.

Eight specimens of *S. niger* having total length from 23 to 38 cm and total weight from 175 to 520 g were collected during current study. The total length of *S. niger* was 1.07 times the fork length, 1.16 times the standard length, 2.13 times the pre-dorsal length, 1.43 times the pre-anal length, 3.76 times the pre-pectoral length, 2.64 times the pre-pelvic length, 1.39 times the length of lateral line, 4.47 times the total body depth, 7.02 times the head depth, 11.10 times the eye diameter and 11.20 times the significant positive correlation while, the rest of all the variables show the non-significant relationship with total length (Fig. 4A).

Head length was 0.15 times the fork length, 0.17 times the standard length, 0.31 times the pre-dorsal length, 0.21 times the pre-anal length, 0.55 times the pre-pectoral length, 0.38 times the pre-pelvic length, 0.20 times the length of lateral line, 0.65 times the total body depth, 1.03 times the head depth, 1.64 times the eye diameter and 1.63 times the snout length. Head length show the significant relationship with body depth and head depth while, rest of all the parameters show the non-significant correlation with head length (Table II; Fig. 4B). The length-weight relationship in S. niger was represented by the equation Log W = -3.51+2.711 Log L(Fig. 4C) and the condition factor of S. niger was 0.859. S. plagiostomus and S. esocinus shows that weight of fish is not growing in accordance with the length of fish and significantly deviate from the isometric growth (b=3).

DISCUSSION

The morphometric measurements have been widely used for fish identification (Yousuf *et al.*, 2003). *S. progastus* showed the shortest head length, body depth, head depth, snout length, eye diameter and pre pectoral length as compared to other three species. The maximum snout length, eye diameter, length of lateral line, head length, dead depth and pre anal length were observed in *S. niger* followed by *S. esocinus* and two others. Bhat *et al.* (2010) also reported the similar type of study and concluded that *S. esocinus* showed maximum growth in head length, pre-dorsal length, pre-pectoral length and eye diameter, while *S. plagiostomus* ranked second in predorsal length while, maximum caudal fin length and preanal length was observed in *S. plagiostomus*.

The variations in various morphometric parameters of these species were statistically significant and thus can be regarded as different species (Yousuf et al., 2001; Bhat et al., 2010). Values of b for S. progastus and S. niger were within the normal range of 2.5-3.5, as suggested by Froese (2006), while the S. plagiostomus and S. esocinus showed the negative allometric growth pattern which indicates that, these fish species are not growing in accordance with the increase in their total length. The divergences between expected and calculated values may be due to habitat, low number of specimens examined, size range covered, seasonal variation, extent of stomach fullness, sex, sexual maturity, and the health condition of fishes (Froese, 2006; Jamali et al., 2014; Khan and Sabah, 2013), lack of covering all size-classes, or over-representing juveniles that were not considered in the present study.

Previous findings on the WLR of cyprinid fishes revealed that, most of them rigorously follow the cue law (b=3) while, the other showed the positive allometry (b>3) or negative allometry (b<3). Qadri and Mir (1980) reported the value of "b" as 2.448 for S. plagiostomus from the peripheral water bodies of Dal Lake, while Bhagat and Sunder (1983) reported it to be 2.928 for the same fish from the Jammu water bodies. Similarly, from Lidder Lake, the value of "b" for this fish was calculated as 2.9467 (Bhat et al., 2010); however, Khan and Sabah (2013) reported the "b" value of same fish as 2.86 from Kashmir valley while, Akhtar et al. (2016) recorded the value of same fish as 1.672 from Neelum and Jhelum rivers, Azad Kashmir. The previous findings of Akhtar et al. (2016) verify the present findings on the value of "b" as 1.301 for S. plagiostomus. S. plagiostomus also shows that, the weight of fish is not growing in accordance with the length of fish and significantly deviate from the isometric growth.

Isometric growth pattern has been reported in case of *S. esocinus* "b" as 3.0180 from the Dal Lake

LWR, Condition Factor and Morphometrics of Schizothoracinae

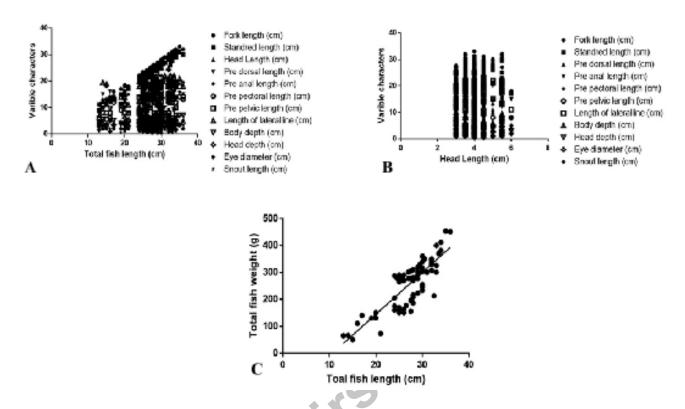


Fig. 2. Relationship of various morphometric measurements compared with total length (A) head length (B) and weight length relationship (C) of *S. esocinus*.

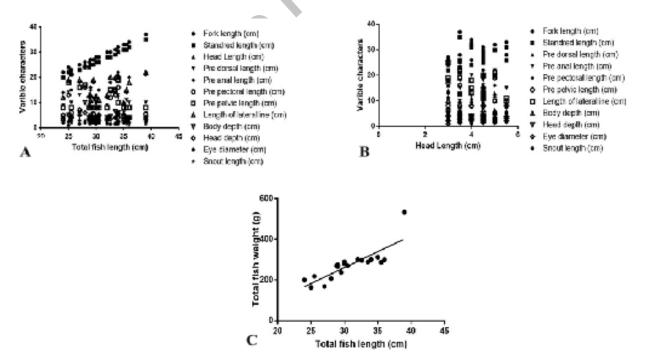
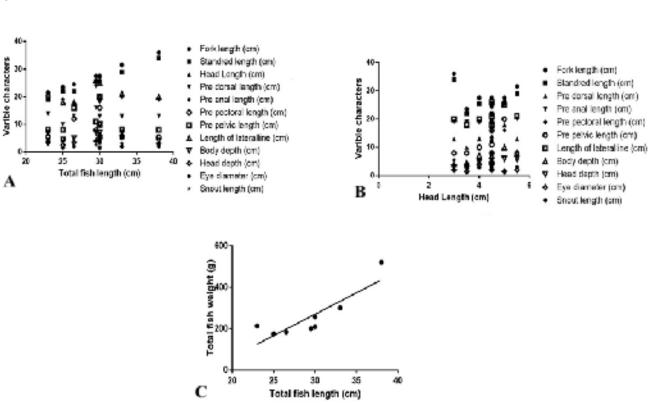


Fig. 3. Relationship of various morphometric measurements compared with total length (A) head length (B) and weight length relationship (C) of *S. progastus*.



T. Akhtar et al.

Fig. 4. Relationship of various morphometric measurements compared with total length (A) head length (B) and weight length relationship (C) of *S. niger.*

(Bhagat and Sunder, 1983), while, Bhat *et al.* (2010) reported it to be 3.00 from River Lidder of Kashmir. However, Khan and Sabah (2013) recorded the value in the same fish as 3.08 from Kashmir valley, while, Dar *et al.* (2012) reported it to be 2.86 from river Jhelum Kashmir and Mir *et al.* (2014) reported the value of this fish as 2.98 from Kashmir valley India. In *S. esocinus*, the value of "b" in the present study was found as 1.183 which, show the deviation from isometric growth pattern.

The value of "b" of *S. progastus* was calculated as 2.442 in current study. No previous findings were reported for the "b" value of *S. progastus*. Shafi and Yousuf (2012) observed that the value of "b" as 3.07 in *S. niger* from Dal lake, while, Khan and Sabah (2013) reported the value of "b" of same fish as 2.66 from Kashmir valley. However, the value of "b" of same fish was observed as 2.711 in current study.

The value of b calculated from present study is different from the previous findings, which is possibly due to several factors such as the habitat, number of specimens examined and length ranges and length types used. Among these fishes *S. esocinus* and *S. plagiostomus* deviated more from the value of "b" as compared to *S. niger* and *S. progastus*. As suggested by Petrakis and Stergiou (1995), use of LWRs should be strictly limited to the observed length ranges applied in the estimation of the linear regression parameters. Study of WLR has the great importance in fisheries conservation and its management, as it supports to understand the general wellbeing and growth patterns (isometric and allometric) of fish population and is influenced by many environmental factors like pH, temperature, salinity, dissolved oxygen, ammonia and heavy metal concentration. Yousuf and Firdous (1992) and Yousuf et al. (2001) observed that environmental factors are responsible for the deviation from the ideal state to a great extent. All the fish species under Schizothoracinae, reported in the Rivers of Azad Kashmir during the present study are typical inhabitants of running habitats in their distributional range. It can be determined that in Schizothorax species gain weight at slower rate in relation to its length.

Le Cren (1951) reported that the condition factor higher than one directed to the good health of fish whereas, its value lower than one indicated that fish is not healthy. The current study revealed that all the species were found to be not in good condition and recorded a "Kn" value lesser than one which ranged from 0.826 to 0.874. A change in Kn value of different fish species were due to change in their spawning cycle (Narejo *et al.*, 2002; Mir *et al.*, 2012), feeding rhythms or change in environmental factors (Doddamani and Shanbouge, 2001) and also by pollution (Devi et al., 2008). According to Jan and Ahmed (2016) and Dar et al. (2012), the fluctuations in condition factor in *Schizothorax* species could be credited to the reproductive cycles and food concentration. The result of this study shows negative allometric growth pattern and it is a bit difficult to say that, environment is supportive of the growth, reproduction and survival of Schizothorax species. Current findings provide the baseline and useful information about morphometrics, weight-length relationship and general health of four commercially important Schizothorax species of river Neelum and Jhelum Muzaffarabad AJK. This study could be valuable to enforce suitable systems for sustainability of fish conservation and management of these selected rivers as well as for other rivers of the Azad Jammu and Kashmir Pakistan, to prevent their complete extinction. This study also provide valuable information for the online Fish Base database as well as contribute to fishery research and its management in wild condition.

ACKNOWLEDGEMENTS

The author sincerely acknowledges to Raja Mubarak Ali for helping sample collection.

Novelty statement

In current study, one new species (*Schizothorax niger*) was found first time in AJK, Pakistan. This is the first study regarding length weigh relationship and morphometric measurements of *S. progastus* and *S. niger* because, no information is available for these species in Fish Base.

Statement of conflict of interest

The authors declare there is no conflict of interest.

REFERENCES

- Akhtar, T., Shafi, N. and Ali, G., 2016. Length-weight relationship, condition factor and sexratio of snow trout (*Schizothorax plagiostomus*) from Neelum and Jhelum rivers, Muzaffarabad, Azad Kashmir. *Int. J. Fish aquat. Stud.*, 4: 513-517.
- Akhtar, T. and Ali, G., 2016. DNA bar-coding of Schizothorax species from Neelum and Jhelum Rivers of Azad Jammu and Kashmir. *Mitochondrial DNA* Part B., 1: 934–936. https://doi.org/10.1080/23 802359.2016.1258337
- Anibeze, C.I.P., 2000. Length-weight relationship and relative condition of *Heterobranchus longifilis* (Valencienness) from Idodo River, Nigeria. *Naga*, *ICLARM Quart.*, 23: 34-35.

- Bektas, Y. and Belduz, A.O., 2009. Morphological variation among Atlantic horse mackerel, *Trachurus trachurus* populations from Turkish coastal waters. *J. Anim. Vet. Adv.*, 8: 511–517.
- Bhagat, M.J. and Sunder, S., 1983. A preliminary note on the length-weight relationship and relative condition factor of *Schizothorax plagiostomus* (Heckel) from Jammu region. J. Inland Fish. Soc. Ind., 15: 73-74.
- Bhat, F.A., Yousuf, A.R., Balkhi, M.H., Mahdi, M.D. and Shah, F.A., 2010. Length-weight relationship and morphometric characteristics of *Schizothorax* spp. in the River Lidder of Kashmir. *Indian J. Fish.*, 57: 73–76.
- Dar, S.A., Najar, A.M., Balkhi, M.H., Rather, M.A. and Sharma, R., 2012. Length weight relationship and relative condition factor of *Schizopyge esocinus* (Heckel, 1838) from Jhelum River, Kashmir. *Int. J. aquat. Sci.*, **3**: 29-36.
- Devi, J.O., Nagesh, T.S., Das, S.K. and Mandal, B., 2008. Length-weight relationship and relative condition factor of *Pampus argenteus* (Euphrasen) from Kakdwipesturine region of West Bengal. *J. Inland Fish. Soc. Ind.*, **40**: 70-73.
- Doddamani, M.T.J.R. and Shanbhogue, S.L., 2001. Length-weight relationship and condition factor of *Stolephorus bataviensis* from Mangalore area. *Ind. J. Fish.*, **48**: 329-332.
- Drouineau, H., Mahe, S., Bertignac, M. and Duplisea, D., 2010. A length-structured spatially explicit model for estimating hake growth and migration rates. *ICES*. *J. mar. Sci.*, **67**: 1697–1709. https://doi.org/10.1093/ icesjms/fsq042
- Dubey, V.K., Sarkar, U.K., Kumar, R.S., Mir, J.I., Pandey, A. and Lakra, W.S., 2012. Length–weight relationships (LWRs) of 12 Indian freshwater fish species from an un-impacted tropical river of Central India (River Ken). J. appl. Ichthyol., 28: 854-856. https://doi.org/10.1111/j.1439-0426.2012.02005.x
- Froese, R., 2006. Cube law, condition factor and weight– length relationships: history, meta-analysis and recommendations. J. appl. Ichthyol., 22: 241–253. https://doi.org/10.1111/j.1439-0426.2006.00805.x
- Froese, R. and Pauly, D., 2012. *Fish Base World wide web electronic publication*, http://www.fishbase.org, version 4.
- Fulton, T.W., 1904. The rate of growth of fishes. Twentysecond Annual Report Part III. Fisheries Board of Scotland, Edinburgh, pp. 141-241.
- Jamali, H., Patimar, R., Farhadi, M., Golzarianpour, K. and Daraei, V., 2014. Some aspects of the life history of *Turcinoemacheilus hafezi* (Teleostei: Nemacheilidae) from Beshar River, southwestern

T. Akhtar et al.

Iran. Iran. J. Ichthyol., 1: 32–38.

- Jan, M. and Ahmed, I., 2016. Length weight relationship and condition factor of snow trout, *Schizothorax plagiostomus* (Heckel, 1838) from Lidder River, Kashmir. *Int. J. Fish. aquat. Stud.*, 4:131-136.
- Jhingran, V., 1991. Culture of air-breathing fishes and non-air-breathing predatory carnivorous fishes. Fish and Fisheries of India, 3rd Ed. Hindustan Publishing Corporation, Delhi, India, 498-503.
- Jayaram, K.C., 1999. The freshwater fishes of the Indian Region. Narendra Publishing House, Delhi-6, pp. 551.
- Khan, M.A. and Sabah, 2013. Length–weight and length–length relationships for five fish species from Kashmir Valley. J. appl. Ichthyol., 29: 283–284. https://doi.org/10.1111/j.1439-0426.2012.02061.x
- Langerhans, R.B., Layman, C.A., Langerhans, A.K. and Dewitt, T.J., 2003. Habitat-associated morphological divergence in two Neotropical fish species. *Biol. J. Linn. Soc.*, **80**: 689–698. https://doi.org/10.1111/ j.1095-8312.2003.00266.x
- Langerhans, R.B., Chapman, L.J. and Dewitt, T.J., 2007. Complex phenotype-environment associations revealed in an East African cyprinid. *J. Evol. Biol.*, 20: 1171–1181. https://doi.org/10.1111/j.1420-9101.2007.01282.x
- Le Cren, E.D., 1951. The Length-weight relationship and seasonal cycle in gonad weight and condition in the perch (*Percafluviatilis*). J. Anim. Ecol., 28: 201–219. https://doi.org/10.2307/1540
- Meldgaard, T., Nielsen, E.E. and Loeschcke, V., 2003.
 Fragmentation by weirs in a riverine system: A study of genetic variation in time and space among populations of European grayling (*Thymallus thymallus*) in a Danish river system. *Conserv. Genet.*, 4: 735–747. https://doi.org/10.1023/B:COGE.0000006115.14106.de
- Mir, J.I., Sarkar, U.K., Dwivedi, A.K., Gusain,O.P. and Jena, J.K., 2013. Stock structure analysis of Labeo rohita (Hamilton, 1822) across the Ganga basin (India) using a truss network system. J. appl. Ichthyol., 29: 1097–1103. https://doi.org/10.1111/ jai.12141
- Mir, J.I., Sarkar, U.K., Dwivedi, A.K., Gusain, O.P., Pal, A. and Jena, J.K., 2012. Pattern of intra-basin variation in condition factor, relative condition factor and form factor of an Indian Major Carp, *Labeo rohita* (Hamilton-Buchanan, 1822) in the Ganges Basin, India. *Eur. J. biol. Sci.*, 4: 126-135.
- Mir, F.A., Mir, J.I., Patiyal, R.S. and Kumar, P., 2014. Length-weight relationships of four snowtrout species from the Kashmir Valley in India. *J. appl.*

Ichthyol., **30**: 1103–1104. https://doi.org/10.1111/jai.12482

- Narejo, N.T., Rahmatullah, S.M. and Mamnur, M., 2002. Length-weight relationship and relative condition factor (Kn) of *Monopterus cuchia* (Hamilton). *Indian J. Fish.*, 8: 54-59.
- Petrakis, G. and Stergiou, K.I., 1995. Weight-length relationships for 33 fish species in Greek waters. *Fish. Res.*, **21**: 465–469. https://doi.org/10.1016/0165-7836(94)00294-7
- Qadri, M.Y. and Mir, S., 1980. Length-weight relationship of *Orienus plagiostomus* (McCl). *Geobios*, 7: 158-159.
- Quilang, J.P., Basiao, Z.U., Pagulayan, R.C., Roderos, R.R. and Barrios, E.B., 2007. Meristic and morphometric variation in the silver perch, *Leiopotherapon plumbeus* (Kner, 1864), from three lakes in the Philippines. J. appl. Ichthyol., 23: 561–567. https:// doi.org/10.1111/j.1439-0426.2007.00862.x
- Sani, R., Gupta, B.K., Sarkar, U.K., Pandey, A., Dubey, V.K. and Lakra, W.S., 2010. Length weight relationship of 14 Indian freshwater species from river Betwa (Yamuna River tributary) and Gomti (Ganga River tributary). J. appl. Ichthyol., 26: 456-459. https://doi.org/10.1111/j.1439-0426.2009.01388.x
- Sarkar, U.K., Khan, G.E., Dabas, A., Pathak, A.K., Mir, J.I., Rebello, S.C., Pal, A. and Singh, S.P., 2012. Length weight relationship and condition factor of selected freshwater fish species found in River Ganga, Gomti and Rapti, India. *J. environ. Biol.*, 34: 951-956.
- Shadi, A., Mediseh, S.D., Kouchanian, P. and Gandomi, Y., 2011. Length-weight relationships for 6 fish species from Khuzestan (North of Persian Gulf), Iran. World J. Fish. mar. Sci., 3: 129-131.
- Shafi, S. and Yousuf, A.R., 2012. Length-weight relationship and condition factor of *Schizothorax niger* (Heckel, 1838) Misra from Dal lake, Kashmir. *Int. J. Sci. Res. Publ.*, 2: 1-3.
- Singh, N.O., Sarma, D. and Singh, N.G., 2011. Lengthweight relationship of *Tor putitora* (Hamilton) from Kosi River Uttarakhand considering different stages of its lifespan. *Indian J. Fish.*, 58: 35-38.
- Teixeira de Mello, F., Iglesias, C., Borthagaray, A.I., Mazzco, N., Vilches, J., Larrea, D. and Ballabio, R., 2006. Onthogenic allometric coefficient changes. Implications of diet shift and morphometric attributes in *Hopliasmalabaricus* (Bloch) (Characiforme, Erythrinidae). J. Fish. Biol., 69: 1770-1778. https:// doi.org/10.1111/j.1095-8649.2006.01245.x
- Thomas, J.S., Venus and Kurup, B.M., 2003. Lengthweight relationship of some deep-sea fish inhabiting

10

continental slope beyond 250 m depth along West coast of India Naga, NAGA. *World. Fish. Center Quart.*, **26**: 17-21.

- Turan, C., 1999. A note on the examination of morphometric differentiation among fish populations: the truss system. *Turk. J. Zool.*, 23: 259–263.
- Więcaszek, B., Krzykawski, S. and Antoszek, A., 2007. Meristic and morphometric characters of small sandeel, *Ammodytes tobianus* L. (Actinopterygii: Ammodytidae), from the Gulf of Gdańsk, Baltic Sea. *Acta Ichthyol. Piscat.*, **37**: 37–45. https://doi. org/10.3750/AIP2007.37.1.06
- Yamamoto, S., Morita, K., Koizumi, I. and Maekawa, K., 2004. Genetic differentiation of white-spotted charr (*Salvelinus leucomaenis*) populations after habitat fragmentation: spatial-temporal changes in gene *Develop.*, *Develop.*,

frequencies. *Conserv. Genet.*, **5**: 529–538. https://doi.org/10.1023/B:COGE.0000041029.38961.a0

- Yousuf, A.R., Firdous, G., 1992. Studies on lengthweight relationship in some cyprinid fish in Manasbal Lake, Kashmir. In: *Current trends in fish* and fishery biology and aquatic ecology (eds. A.R. Yousuf, M.K. Raina and M.Y. Qadri). University of Kashmir, Srinagar, pp. 185 - 189.
- Yousuf, A.R., Firdous, G. and Pandit, A.K., 2001. Length weight relationship in *Schizothorax niger*, Heckel, an endemic lacustrine fish of Kashmir. *J. Res. Develop.*, 1: 54 -59.
- Yousuf, A.R., Bhat, F.A., Mahdi, D., Ali, S. and Ahangar, M.A., 2003. Food and feeding habits of *Glyptosternon reticulatum* (McClelland) and Griffth in torrential streams of Kashmir Himalayas. J. Res. Develop., 3: 124 – 133.

11