## **Research** Article



## Mitigation of Salinity Stress in Rice through Zinc Silicate Application

# Mukkram Ali Tahir<sup>1</sup>, Noor-Us-Sabah<sup>1\*</sup>, Ghulam Sarwar<sup>1</sup>, Muhammad Aftab<sup>2</sup>, Abdul Moeez<sup>1</sup>, Humaira Ramzan<sup>1</sup>, Mudassar Hafeez<sup>1</sup>, Muhammad Zeeshan Manzoor<sup>1</sup>, Aneela Riaz<sup>3</sup>, Sher Muhammad<sup>4</sup> and Muhammad Latif<sup>4</sup>

<sup>1</sup>Department of Soil and Environmental Sciences, College of Agriculture, University of Sargodha, Sargodha, Pakistan; <sup>2</sup>Institute of Soil Chemistry and Environmental Sciences, Ayub Agricultural Research Institute, Faisalabad, Pakistan; <sup>3</sup>Soil Bacteriology Section, Ayub Agriculture Research Institute, Faisalabad, Pakistan; <sup>4</sup>Allama Iqbal Open University, Islamabad, Pakistan.

Abstract | Pakistan is an agricultural country with massive natural resources. Rice is among few of the vital crops in Pakistan in terms of production, consumption, area under growth and export. Silicon (Si) is ranked second by its presence in soil. Si has not yet been classified as a essential nutrient for plants; although it has shown to be beneficial for plant development. Crop production is seriously affected by salinity worldwide. This research was performed in the research zone of Department of Soil and Environmental Sciences during the summer, 2018 in College of Agriculture, University of Sargodha, Sargodha, Pakistan. In the present study growth response of rice under normal and saline soil conditions was checked using Randomized Complete Block Design (RCBD) under divided plot arrangements with nine treatments and three replications was used. Rice plants were grown in plots having normal soil (EC = 2.32 dS/m) and salty soil (4.93 dS/m). Si as phosphate industry waste was applied @ 0, 50 and 100  $\mu$ g Si/g soil. Results showed that application of Si reduced the adverse impact of salinity and significantly enhanced the growth of rice plant. Maximum height of rice plant (106 cm), fertile tillers number per spike (6), 1000-grain weight (21.76 g), shoot fresh biomass (25.62 g) and shoot dry matter (12.86 g) were found under saline environment when maximum concentration of Si was applied i.e. 100  $\mu$ g Si/g soil) proved superior to mitigate harmful effects of salts on rice plants.

Received | March 06, 2021; Accepted | March 28, 2021; Published | June 21, 2021

\*Correspondence | Noor-us-Sabah, Department of Soil and Environmental Sciences, College of Agriculture, University of Sargodha, Sargodha, Pakistan; Email: soilscientist.uca@gmail.com

Citation | Tahir, M.A., N.U. Sabah, G. Sarwar, M. Aftab, A. Moeez, H. Ramzan, M. Hafeez, M.Z. Manzoor, A. Riaz, S. Muhammad and M. Latif. 2021. Mitigation of salinity stress in rice through zinc silicate application. *Pakistan Journal of Agricultural Research*, 34(3): 517-523. DOI | https://dx.doi.org/10.17582/journal.pjar/2021/34.3.517.523

Keywords | Rice, Silicon, Salt affected soil, Growth parameters, Normal soil

#### Introduction

Rice (*Oryza sativa* L.) is widely cultivated crop throughout the world. Almost 90% rice is cultivated in Asia; of which Pakistan contributes to 18% (Lou *et al.*, 2012). Rice is an important grain crop in Pakistan being used by huge population. It has great potential in terms of yield but at present average yield is quite lower than potential. Numerous causes contributing to this yield reduction include different types of stresses (including salinity), nutritional insufficiencies and poor management practices. Rice is sensitive to higher than normal salt contents in growth media. Growth of rice plant and all growth related parameters suffered negatively due to salt contents (Hussain *et al.*, 2017).

Silicon (Si) is ranked second by its presence in soil.



Plants are categorized into 3 types on basis of Si, nonaccumulating, intermediate and accumulating plant types based on their ability to absorb and accumulate Si (Broadley *et al.*, 2012). Even though, Si has not yet been classified as an essential nutrient for plants, it has shown to be useful for plant development, particularly the plants of Gramineae family (Hajiboland, 2012). Si in the middle of growth mitigates the effects of several environmental factors such as salinity, chilling, deficiency of water, ultraviolet radiation, freezing and metallic toxicity (Zhu and Gong, 2014). A number of studies has revealed Si functions in mitigating salt stress in Si accumulation types such as rice (Gong et al., 2006), barley (Liang et al., 1996), zucchini (Savvas et al., 2009) as well as in some non-cumulative species such as tomatoes (Al-aghabary et al., 2005), tobacco (Hajiboland, 2012), canola (Hashemi et al., 2010).

Silicon (Si) plays a significant role in hull development in rice and has an impact on quality of grain (Sawant *et al.*, 1997). Silicon deposited in leaf blade promoted photosynthesis by decreasing water stress, enhancing transmission of light, type of light received and silicon set down in the husk increase percent filled spikelets by decreasing excessive loss of water (Maas and Grattan, 1999). The hulls of poor-quality and milkywhite grains are usually low in silicon amount, which is directly proportional to the concentration of silicon in the rice straw (Hussain *et al.*, 2017).

It is claimed that there are different mechanisms responsible in such improved effects of silicon under salt pressure such as the stimulation of antioxidant defences and improved plant's water uptake capacity and nutrients present in soil (Corrie and Perry, 2007). Under salt stress, Si is said to reduce Na<sup>+</sup> absorption but increase K<sup>+</sup>: Na<sup>+</sup>, which reduces the effect of ion toxicity in various varieties of plant like rice (Yeo *et al.*, 1999) and barley. Another mechanism to improve salt stress by Si is by detecting that Si-facilitated Mn<sup>2+</sup> (Rogalla and Römheld, 2002) and Al<sup>3+</sup> (Wang *et al.*, 2004) are toxic agents of the cell wall binding. In the presence of Si, Mn<sup>2+</sup> is more strongly attached to the cell wall to reduce the concentration of Mn<sup>2+</sup> in symplast (Rogalla and Römheld, 2002).

Silicon fortifies the plant, defends plants from pests, enhances crop yield and quality, upsurges plant nourishment and inhibits toxicity of heavy metals in acidic soils. Plants differ greatly in their ability to accumulate silicon. Because of the continued and intensive cultivation of cereal crops such as rice, the soil concentration of Si is reduced which could be the reason of reduced rice yields (Mali *et al.*, 2008). Chemical substances and organic sources of Silicon can also be used as fertilizers of silicon. Therefore, it will be necessary to provide a continuous amount of this particular ingredient for the healthy development and productivity of plants during all stages of development.

Salinity decreases development of rice plantlets that mount up excessive extent of Na and Cl ions in the buds. To assess how silicon reduced the flow of bypass and ionic absorptions in xylem sap in rice, Gong et al. (2006) conducted a trial by growing seedlings under the stress of sodium chloride. They found that salt lowers (50mM NaCl) the growth of shoots and roots. But addition of silicate to salt solution has enhanced development of the buds without affecting the root. Improved sprout development by adding silicates is associated to lower Na levels in buds. The rate of gross transfer of Sodium from roots of the bud (stated as unit of root mass) is also declined by addition of silicate. However, the effect of silicate on total transfer of K was none. Moreover, plants affected by saline-stress showed that transpiration was not reduced by silicate; instead it was enhanced in seedlings previously processed with silicate for seven days before salt processing, suggesting the following: decrease in sodium absorption by silicates was not simply by restricting the flow of volume to bud from the root. Results indicated that the deposition of silicon in the exodermis and the subcutaneous has lowered the absorption of sodium in rice seedlings under the pressure of sodium chloride by reducing the transfer of apo-plastic through the root.

Zhu and Gong (2014) also documented that soil salinity and dehydration are key non-biogenic factors that limit crop development and yield worldwide. Soil salinity and dehydration actually disturb ionic balance and cellular osmosis. Although Si is normally considered unnecessary for plant development and evolution, only the Si absorption of plants can relieve both biological and non-biological stress. Thus, the use of silicon can improve crop yield under intense climatic situations and soil states. Numerous reports studied the advantages of applying silicon to crop development, but silicon mechanisms have not been analytically reviewed. Literature documented following mechanisms about absorption, transfer and

accumulation of silicon in plants and how it reduces salinity poisonousness and dehydration stress: (1) Passive and active Si absorption both might occur in plants; (2) Although some silicon vectors have been identified in plants, more silicon vectors remain unidentified and the transportation process remain a little vague. (3) Silicon-tolerance mechanisms of salinity and dehydration have been widely examined at the physical and biochemical levels. Physical features consists of growing water absorption by roots, keeping nutrients stability, reducing loss of water from leaves, and increasing rate of photosynthesis. The biochemical aspects include that silicon might advance antioxidant defence by heightening the function of antioxidant enzymes and non-enzymatic antioxidant content; Si might also help in osmotic modification and raise the activity of the photochemical enzyme and (4) Si can adjust the levels of internal plant hormones under intense situations, while the involvement of silicon in signalling and adjustment of gene expression associated with improved endurance and tolerance remains to be discovered.

Therefore, the present research trail was executed in order to justify the impact of exogenous application of Silicon on the growth of rice and to estimate the combined effect of exogenous Silicon application on salinity in root zone and on the growth and development of rice crop.

#### Materials and Methods

The research was performed in the research area of Department of Soil and Environmental Sciences during the summer, 2018 in College of Agriculture, University of Sargodha, Sargodha, Pakistan. In the present study growth behaviour of rice variety Super Basmati was performed on the normal and saline field. The research was carried out in Randomized Complete Block Design (RCBD) under divided plot arrangements through nine treatments and each replicated three times. The net plot dimensions were 1m×1m having strips spacing of 75 cm and distance between each plant was 25cm. Rice were established in plots with normal soil (EC= 2.32 dS/m) and salt affected soil (4.93 dS/m). Si as phosphate industry waste was applied @  $T_1 = 0$ ,  $T_2 = 50$  and  $T_3 = 100 \mu g$ Si/g soil. Before propagating and after reaping of the harvest, soil analysis was done. The soil sample was collected at the deepness of 0-30 cm by using dirt auger. Mud samples were taken from every plot and were prepped for laboratory examination. The procedures described in handbook 60 of U.S Laboratory Staff (1954) were the inspiration for lab analysis. Procedures apart from these are specified distinctly. Samples of mud dried out in oven were utilized for all determination. Various physiochemical traits of soil before cultivation are revealed in Table 1. Data of following constraints were noted using their accepted techniques: The data was noted at the time of development for various plant traits including height of plant, length of a panicle, No. of fertile tillers, 1000-grain, shoot fresh weight and shoot dry weight was calculated using standard protocols.

**Table 1:** Soil physio-chemical characteristics before cropsowing.

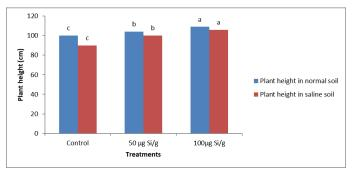
	INORMAI SOIL	Saline Soil
S/m	2.32	4.93
	7.9	8.62
1	0.5	0.3
1	0.04	0.02
pm	7.75	5.6
pm	130.5	110.5
ng/kg soil)	30	25
ng/kg soil)	229	205
	om om ng/kg soil)	7.9 0.5 0.04 om 7.75 om 130.5 ng/kg soil) 30

The noted data were statistically analysed by using statistix 8.1 analysis of variance (ANOVA) procedure and significant of treatments means were compared using Tukey's (HSD) test at 5% probability level (Steel *et al.*, 1997).

#### **Results and Discussion**

#### Plant height (cm)

Regarding plant height of rice, among all the tested silicon levels the application of 100  $\mu$ g Si/g was performed better and produced highest plant height (106 cm) and lowest plant height (98 cm) was observed where no silicon (0  $\mu$ g Si/g) was applied when rice was grown under salt affected soil conditions (Figure 1). Under normal conditions, the maximum plant height (109 cm) was observed with 100  $\mu$ g Si/g under normal condition. Whereas, the lowest plant height (100 cm) of rice was recorded with 0  $\mu$ g Si/g under salt affected soil. Hence, silicon deprived treatment was not good and silicon accumulative treatments are very good for crop and has shown great response even in salt affected condition. Results of this study were in line with the experimental outcomes of Rohanipoor *et al.* (2013) depicting that the plant height of plants was considerably reduced by salinity but it was also increased by applying Si. While Ibrahim *et al.* (2016) also reported that heights of plants were increased through the Si application.



**Figure 1:** Impact of various silicon concentrations on plant height (cm/plant) of rice plants under normal and salt affected soils.

#### Number of fertile tillers per plant

It is apparent from the data shown in Figure 2 that various concentrations of silicon have varying impacts on the number of fertile tillers of rice crop. In rice crop under normal soil, maximum number of fertile tillers (08) was noticed with 100 µg Si/g silicon concentration under normal conditions and minimum number of fertile tillers (04) was recorded with  $0 \mu g$ Si/g silicon concentrations. However, among all the tested silicon levels the application of  $100 \ \mu g \ Si/g \ was$ performed better and produced highest number of fertile tillers (06) and lowest number of fertile tillers (02) was observed where no silicon (0  $\mu$ g Si/g) was applied. Similarly, it was also indicated that silicon deprived treatments performed poor and silicon acquisitive treatments are good for crop and has shown great response even in salt affected condition. Parallel outcomes were also indicated by Ahmed et al. (2007) who revealed that foliar application of silicon and boron pointedly affect the number of fertile tillers in wheat and highest number of fertile tillers were achieved with silicon and boron use under saline conditions.

#### 1000-grain weight (g)

Among all the tested silicon levels the application of 100  $\mu$ g Si/g was performed better and produced highest 1000-grain weight (22.17 g) while the lowest 1000-grain weight (21.33 g) was observed where no silicon (0  $\mu$ g Si/g) was applied under normal soil. Under salt affected conditions, the maximum 1000-grain weight (21.76 g cm) was noted with 100  $\mu$ g Si/g under normal condition (Figure 3). Whereas, the lowest 1000-grain weight (18.1 g) of

September 2021 | Volume 34 | Issue 3 | Page 520

rice was recorded with 0  $\mu$ g Si/g under salt affected soil. It was shown that silicon deprived treatment performed poor and silicon accumulative treatments are very good for crop and has shown great response even in salt affected condition. Ibrahim *et al.* (2016) revealed such outcomes in wheat crop regarding applying Si amended salinity stress and augmented biomass, 1000 grain weight, yield, nutrient extent. Further, application of silicon amplified Si levels in wheat straw and it was proportionate to the increase in silicon amended growth medium.

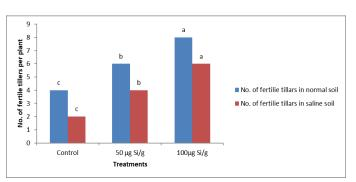
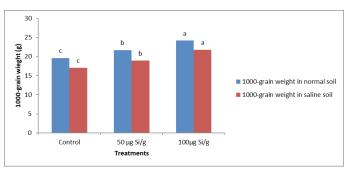


Figure 2: Impact of various silicon concentrations on No. of fertile tillers of rice plants under normal and salt affected soils.



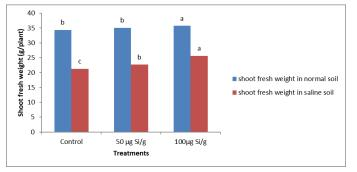
**Figure 3:** Impact of various silicon concentrations on 1000-grain weight (g) of rice plants under normal and salt affected soils.

#### Shoot fresh biomass (g/plant)

Maximum shoot fresh biomass (35.74 g) was noticed with 100 µg Si/g silicon concentration under normal conditions and minimum shoot fresh biomass (21.29 g) was documented with controlled silicon concentrations under salt affected soil conditions (Figure 4). However, among all the tested silicon levels the application of 100  $\mu g$  Si/g was performed better and produced highest shoot fresh biomass (35.74 g) and lowest shoot fresh biomass (21.29 g) was observed where no silicon (0  $\mu$ g Si/g) was applied. After that, it can be concluded that silicon destitute treatment performed poor and silicon acquisitive treatments are good for crop and has shown great response even in salt affected condition. Hajiboland (2012) also concluded that Si supplementation resulted in higher shoot and root fresh biomass in the control plants of



rice while a bit of such effect was observed in the salt-stressed ones.



**Figure 4:** Impact of various silicon concentrations on shoot fresh weight (g/ plant) of rice plants under normal and salt affected soils.

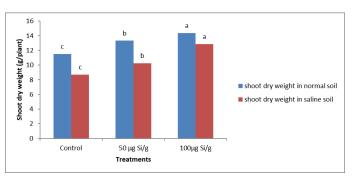
#### Shoot dry matter (g/plant)

Regarding shoot dry matter of rice, among all the tested silicon levels the application of 100 µg Si/g was performed better and produced highest shoot dry matter (14.35 g) and lowest shoot dry matter (8.71 g) was observed where no silicon (0  $\mu$ g Si/g) was applied (Figure 5). Under normal and salt affected conditions, the maximum shoot dry matter (14.35 g) was noted with 100 µg Si/g under normal condition. However, the lowest shoot dry matter (8.71 g) of rice was recorded with 0 µg Si/g under salt affected soil. Hence, silicon deprived treatment performed poor and silicon accumulative treatments are very good for crop and has shown great response even in salt affected condition. Ahmad et al. (2007) also stated similar outcome, which indicated that application of silicon augmented dry matter production of wheat at all soil types and water contents levels. Dry matter reduction was expressively increased in plants when silicon was applied where they have low water contents, signifying increased in tolerance of wheat plants to drought.

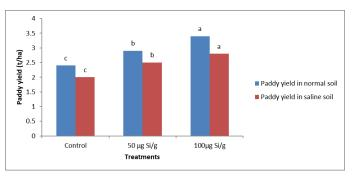
#### Paddy yield (t/ha)

Data related to paddy yield of rice was plotted in Figure 6. Among all the tested silicon levels the application of 100  $\mu$ g Si/g was performed better and produced highest paddy yield (2.8 t/ha) and lowest paddy yield (2 t/ha) was observed where no silicon (0  $\mu$ g Si/g) was applied in case of salt affected soil. Under normal conditions, the maximum paddy yield (3.4 t/ha) was noted with 100  $\mu$ g Si/g. Similarly, the lowest paddy yield (2.4 t/ha) of rice was recorded with 0  $\mu$ g Si/g. Hence, silicon deprived treatment performed poor and silicon accumulative treatments are very good for crop and has shown great response even in salt affected condition. Gong *et al.* (2006)

and Ahmad *et al.* (2007) also stated similar outcome, revealing that application of silicon augmented paddy yield at all soil types and water contents levels.



**Figure 5:** Impact of various silicon concentrations on shoot dry weight (g/plant) of rice plants under normal and salt affected soils.



**Figure 6:** Impact of various silicon concentrations on paddy yield (t/ ha) of rice plants under normal and salt affected soils.

#### **Conclusions and Recommendations**

Silicon application improved growth and production of rice under normal in addition to saline field conditions. Growth enhancement in rice by application of silicon was more noticeable under salt stress. There was significant improvement in plant tallness, total number of productive tillers, thousand grains weight, fresh biomass and dry matter over control due to silicon application. Thus, application of active Si in growth medium enhanced soil fertility, increased quantity and quality of crops and also reduced the negative impact of adverse environmental condition especially salinity in rice crop.

#### **Novelty Statement**

Role of Si as beneficial element is well documented. Si alleviates salinity stress in rice plants grown in salt affected soil.

#### **Author's Contribution**

Mukkram Ali Tahir: Designed and conducted the research.



Noor-us-Sabah: Supervised the laboratory analysis. Ghulam Sarwar: Overall supervision of all research activities (field and lab.).

Muhammad Aftab and Muhammad Zeeshan Manzoor: Drafting of manuscript

Abdul Moeez: Carried out the Laboratory analysis Humaira Ramzan and Mudassir Hafeez: Assisted in Laboratory analysis.

Aneela Riaz: Statistical analysis of data.

#### Conflict of interest

The authors have declared no conflict of interest.

### References

- Ahmad, F., T. Aziz, M.A. Maqsood, M.A. Tahir and S. Kanwal. 2007. Effect of silicon application on wheat (*Triticum aestivum* L.) growth under water deficiency stress. Emir. J. Food Agric., pp. 1-7. https://doi.org/10.9755/ejfa.v12i1.5170
- Al-aghabary, K., Z. Zhu and Q. Shi. 2005. Influence of silicon supply on chlorophyll content, chlorophyll fluorescence, and antioxidative enzyme activities in tomato plants under salt stress. J. Plant Nutr., 27(12): 2101-2115. https://doi.org/10.1081/PLN-200034641
- Ali, A., S.M. Basra, J. Iqbal, S. Hussain, M.N. Subhani, M. Sarwar and M. Ahmed. 2012. Augmenting the salt tolerance in wheat (*Triticum aestivum*) through exogenously applied silicon. Afr. J. Biotechnol., 11(3): 642-649. https://doi.org/10.5897/AJB11.3220
- Broadley, M., P. Brown, I. Cakmak, J.F. Ma, Z. Rengel and F. Zhao. 2012. Beneficial elements. In: Marschner's Mineral Nutrition of Higher Plants (ed. Marschner, P.) Elsevier, Oxford, UK. pp. 249-269. https://doi.org/10.1016/B978-0-12-384905-2.00008-X
- Currie, H.A. and C.C. Perry. 2007. Silica in plants: biological, biochemical and chemical studies. Ann. Bot., 100(7): 1383-1389. https://doi. org/10.1093/aob/mcm247
- Gong, H.J., D.P. Randall and T.J. Flowers. 2006. Silicon deposition in the root reduces sodium uptake in rice (*Oryza sativa* L.) seedlings by reducing bypass flow. Plant Cell Environ., 29(10): 1970-1979. https://doi. org/10.1111/j.1365-3040.2006.01572.x
- Hajiboland, R., 2012. Effect of micronutrient deficiencies on plants stress responses. In Abiotic stress responses in plants, Springer, New York,

NY. pp. 283-329. https://doi.org/10.1007/978-1-4614-0634-1\_16

- Hajiboland, R. and L. Cheraghvareh. 2014. Influence of Si supplementation on growth and some physiological and biochemical parameters in salt-stressed tobacco (*Nicotiana rustica* L.) plants. J. Sci., Islamic Republ. Iran, 25(3): 205-217.
- Hashemi, A., A. Abdolzadeh and H.R. Sadeghipour. 2010. Beneficial effects of silicon nutrition in alleviating salinity stress in hydroponically grown canola, *Brassica napus* L., plants. Soil Sci. Plant Nutr., 56(2): 244-253. https://doi. org/10.1111/j.1747-0765.2009.00443.x
- Hussain, S., Z. Jun-hua, Z. Chu, Z. Lian-feng, C. Xiao-chuang, Y. Sheng-miao, A.B. James, H. Jijie and J. Qian-yu. 2017. Effects of salt stress on rice growth, development characteristics, and the regulating ways: A review. J. Integr. Agric., 16(11): 2357-2374. https://doi.org/10.1016/ S2095-3119(16)61608-8
- Ibrahim, M.A., A.M. Merwad, E.A. Elnaka, C.L. Burras and L. Follett. 2016. Application of silicon ameliorated salinity stress and improved wheat yield. J. Soil Sci. Environ. Manage., 7(7): 81-88. https://doi.org/10.5897/ JSSEM2016.0571
- Katyayan, A., 2005. Fundamentals of agriculture. Kushal Publications and Distributors, Varanasi, Uttar Pradesh, pp. 10-11.
- Liang, Y., Q. Shen, Z. Shen and T. Ma. 1996. Effects of silicon on salinity tolerance of two barley cultivars. J. Plant Nutr., 19(1): 173-183. https://doi.org/10.1080/01904169609365115
- Lou, W.P., L.H. Wu, H.Y. Chen and Z.W. Ji. 2012. Assessment of rice yield loss due to torrential rain: A case study of Yuhang Country, Zhejiang Province, China. Nat. Hazards, 60: 311-320. https://doi.org/10.1007/s11069-011-0013-4
- Maas, E.V. and S.R. Grattan. 1999. Crop yield as affected by salinity. In. R.W. Skaggs and J. van Schilfgaarde (eds.), Agricultural Drainage, Agron. Monograph 38. ASA, CSSA, SSSA, Madison, WI.
- Mali, M., and A.N.C. Aery. 2008. Silicon effects on nodule growth, dry-matter production, and mineral nutrition of cowpea (*Vigna unguiculata*). J. Plant Nutr. Soil Sci., 171(6):835-840. https://doi.org/10.1002/jpln.200700362
- Masood, M.S., 2013. Wheat in Pakistan. Pakistan Agric. Res. Council.

- Mishra, C.N., K. Venkatesh, S. Kumar, S.K. Singh, V. Tiwari and I. Sharma. 2013. Harnessing winter wheat variability for enhancement of yield in spring wheat. Int. J. Bio-Resour. Stress Manage., 4(2): 375-377.
- Nasri, R., A. Kashani, M. Barary, F. Paknejad and S. Vazan. 2014. Nitrogen uptake and utilization efficiency and the productivity of wheat in double cropping system under different rates of nitrogen. Int. J. Biosci., 4(4): 184-193. https:// doi.org/10.12692/ijb/4.4.184-193
- Rogalla, H. and V. Römheld. 2002. Role of leaf apoplast in silicon-mediated manganese tolerance of *Cucumis sativus* L. Plant Cell Environ., 25(4): 549-555. https:// doi.org/10.1046/j.1365-3040.2002.00835.x
- Rohani, S.K. and S. Marker. 2016. Correlation and path coefficient analysis of some quantitative traits in wheat (*Triticum aestivum* L.) Int. J. Multidis. Res. Dev., 3(7): 15-20.
- Rohanipoor, A., M. Norouzi, A. Moezzi and P. Hassibi. 2013. Effect of silicon on some physiological properties of maize (*Zea mays*) under salt stress. J. Biol. Environ. Sci., 7: 71-79.
- Saqib, M., C. Zörb and S. Schubert. 2008. Siliconmediated improvement in the salt resistance of wheat (*Triticum aestivum*) results from increased sodium exclusion and resistance to oxidative stress. Funct. Plant Biol., 35(7): 633-639. https://doi.org/10.1071/FP08100
- Savant, N.K., G.H. Korndorfer, L.E. Datnoff and G.H. Synder. 1999. Silicon nutrition and sugarcane production: A review. J. Plant Nutr. 22: 1853-1903.
- Savvas, D., D. Giotis, E. Chatzieustratiou, M. Bakea and G. Patakioutas. 2009. Silicon supply in soilless cultivations of zucchini alleviates stress induced by salinity and powdery mildew infections. Environ. Exp. Bot., 65(1): 11-17. https://doi.org/10.1016/j. envexpbot.2008.07.004
- Steel, R.G.D., J.H. Torrie and D.A. Dichey. 1997. Principles and procedures of statistics: A

- Book Co., New York, USA.
  Suleiman, A.A., J.F. Nganya and A. Ashraf. 2014.
  Correlation and Path Analysis of Yield and Yield components in some 221 Cultivars of Wheat (*Triticum Aestivum* L) in Khartoum State, Sudan. J. For. Prod. Ind., 3(4): 198-203.
- Tahir, M.A., Rahmatullah, T. Aziz, M. Ashraf, S. Kanwal and M.A. Maqsood. 2006. Beneficial effects of silicon in wheat (*Triticum aestivum* L.) under salinity stress. Pak. J. Bot., 38(5): 1715-1722.
- Tuna, A.L., C. Kaya, D. Higgs, B. Murillo-Amador, S. Aydemir and A.R. Girgin. 2008. Silicon improves salinity tolerance in wheat plants. Environ. Exp. Bot., 62(1): 10-16. https:// doi.org/10.1016/j.envexpbot.2007.06.006
- U.S. Salinity Lab. Staff. 1954. Diagnosis and improvement of saline and alkali soil. USDA. Hand book No. 60, US. Govt. Printing Office, Washington DC. 160p.
- Wang, Y., A. Stass and W.J. Horst. 2004. Apoplastic binding of aluminum is involved in siliconinduced amelioration of aluminum toxicity in maize. Plant Physiol. 136:3762-3770.
- Yadav, R., S.S. Singh, N. Jain, G.P. Singh and K.V. Prabhu. 2010. Wheat production in India: Technologies to face future challenges. J. Agric. Sci., 2(2): 164-171. https://doi.org/10.5539/ jas.v2n2p164
- Yeo, A.R., S.A. Flowers, G. Rao, K. Welfare, N. Senanayake and T.J. Flowers. 1999. Silicon reduces sodium uptake in rice (Oryza sativa L.) in saline conditions and this is accounted for by a reduction in the transpirational bypass flow. Plant Cell Environ., 22(5): 559-565. https://doi.org/10.1046/j.1365-3040.1999.00418.x
- Zhu, Y., and H. Gong. 2014. Beneficial effects of silicon on salt and drought tolerance in plants. Agron. Sustain. Dev., 34(2): 455-472. https://doi.org/10.1007/s13593-013-0194-1