Research Article



Population Trend of Sugarcane Leafhopper *Pyrilla perpusilla* on Different Sugarcane Varieties with Biotic and Abiotic Factors

Imtiaz Khan^{1*}, Bashir Ahmad¹, Ahmad ur Rahman Saljoqi¹, Shah Alam Khan¹, Javed Khan³ and Muhammad Azim Khan²

¹Department of Plant Protection, Faculty of Crop Protection Sciences, The University of Agriculture, Peshawar, Khyber Pakhtunkhwa, Pakistan; ²Insect Pest Management Program, Department of Plant and Environmental Protection, National Agricultural Research Centre, Islamabad, Pakistan; ³Department of Weed Science, Faculty of Crop Protection Sciences, The University of Agriculture, Peshawar, Khyber Pakhtunkhwa, Pakistan.

Abstract | Pyrilla perpusilla (Walker) is one of the devastating pests which decrease yield directly and indirectly of sugarcane crop. For the safe management of *P. perpusilla*, field experiments were conducted to find the population of Pyrilla perpusilla on 12 different sugarcane varieties under field conditions at two different districts Charsadda and district Dera Ismail Khan of Khyber Pakhtunkhwa. Plot size 36×16 m (length × width) was selected in both localities for the cultivation of sugarcane varieties (CP77/400, Jhang 59, 2086, US-633, YT-55, CPF-252, CPF-246, CPF-251, CPF-247, CPF-250, CPF-248, and CPF-249) in Feb 2020. Each variety was planted in sub-plot size 3×2 meters having 3 rows and 5plants/row in randomized complete block design (RCBD) with three replications. The data was recorded from Mar-Nov from fresh and ratoon crops of the year 2020 and 2021, respectively. The leaves (top, middle, and bottom) of five plants in each subplot was observed randomly for data collection every fortnight in all replications. The total mean population of Pyrilla perpusilla (eggs cluster and nymphs/adults) was recorded from the leaves of the plants. The experimental results were of the view that could be used to conclude the research that the different varieties have different behaviour towards hosting the *P. perpusilla*. The population Pyrilla perpusilla (eggs clusters and nymphs/adults) were found highest on CPF-252 while least population of *P. perpusilla* was recorded on CPF-249 in both location and both years of the study (2020-2021) with its peak activity in the month of August. Significantly, positive correlation was recorded between P. perpusilla (eggs clusters and nymphs/adults) population infestation and average abiotic factors (temperature, humidity and rainfall). The correlation between leaf length and leaf width with *P. perpusilla* (eggs clusters and nymphs/adults) was significantly positive, the correlation of *P. perpusilla* (eggs clusters and nymphs/adults) with cane length was non-significant but positive while negative non-significant correlation was found between P. perpusilla (eggs clusters and nymphs/adults) population and cane diameter. The population of *P. perpusilla* on sugarcane variety CPF-249 was comparatively less which can be combine in future IPM programmes for the suppression of P. perpusilla infestation.

Received | February 23, 2023; Accepted | April 07, 2023; Published | May 22, 2023

*Correspondence | Imtiaz Khan, Department of Plant Protection, Faculty of Crop Protection Sciences, The University of Agriculture, Peshawar, Khyber Pakhtunkhwa, Pakistan; Email: Imtiaz.khan@aup.edu.pk

Citation | Khan, I., B. Ahmad, A.R. Saljoqi, S.A. Khan, J. Khan and M.A. Khan. 2023. Population trend of sugarcane leafhopper *Pyrilla perpusilla* on different sugarcane varieties with biotic and abiotic factors. *Sarhad Journal of Agriculture*, 39(2): 495-509. DOI | https://dx.doi.org/10.17582/journal.sja/2023/39.2.495.509

Keywords | Pyrilla perpusilla, Population, Sugarcane varieties, Correlation, Biotic and abiotic factors



Copyright: 2023 by the authors. Licensee ResearchersLinks Ltd, England, UK. This article is an open access article distributed under the terms and conditions of the Creative Commons Attribution (CC BY) license (https:// creativecommons.org/licenses/by/4.0/).



open Daccess Introduction

Walker (Lophopidae: vrilla perpusilla Homoptera), also known as Sugarcane pyrilla, has recently been emerged as an endemic pest of several crops in Pakistan, posing a serious threat to the sugar industry (Khanzada, 1992). This homopteran species (nymphs and adults) are important pest of sugarcane and other plants, killing them and reducing their productivity (Kumar and Yadav, 2006). Honey dew is excreted by adults and nymphs, creating an excellent habitat for the growth of black mould, which reduces the photosynthetic activity of the leaves and sugar yield by up to 25% (Chaudhry and Ansari, 1988). Early infestations of *P. perpusilla* which occur during the cane's growth period, reduce production, but late infestations, which occur after September, affect the sucrose content of the cane in the field (Puri and Sidharth, 2001).

Insecticides are commonly used by farmers to quickly eradicate this annoyance pest P. perpusilla but pest resistance, resurgence of pest populations, outbreaks of secondary pests, destruction of beneficial insects such as parasites, predators, and pollinators, insecticide residues in the food chain, environmental pollution, and finally, high costs associated with controlling resistant insect pest populations are all issues that have arisen because of this practise. The above-mentioned insecticide hazards have turned scientists attention to finding alternatives to this tough situation (Van der Harvae, 1979). Insect-resistant cultivars are one viable answer to this problem, which can also be used in concert with other control strategies to assure the pest's long-term management. Resistance is often attributed to a mechanism that consists primarily of two elements: morphology and biochemistry (Dent, 1991). Several researchers investigated the physiomorphic basis of resistance to Pyrilla perpusilla, a sucking pest, in a wide genetic range of sugarcane cultivars. Some cultivars are more resistant to the pest, while others are more vulnerable (Chaudhary et al., 1999). The Pyrilla perpusilla population was found to have a non-significant relationship with cane diameter, height, number of green leaves per cane, malleable cane, commercial cane sugar, and percent brix, while leaf width was found to have a significantly positive relationship with the pest population (Deepak et al., 1999). Varieties having a strong midrib, as well as erect and narrow leaves, were detested by the top-borer and Pyrilla perpusilla

Sarhad Journal of Agriculture

Pyrilla perpusilla dies for a variety of reasons in a variety of temperatures and regimes. Numerous studies have been conducted to determine how the pest's population varies over time. The pest was active throughout the year in Pakistan, completing 3–4 generations. It was most active throughout the months of July to September (Shah and Saleem, 2002). This is what happened in Sri Lanka, where the temperature changes just slightly each year. There were two peak populations before to the two monsoon seasons (Kumarasinghe and Ranasinghe, 1988). These investigations indicate that fluctuations in the pest's population appear to be related to changes in the weather.

(Madan, 2001).

Different weather elements play a key impact in the regulation of P. perpusilla population levels at different times of the year. Temperatures of 29.4 degrees Celsius and relative humidity (RH) of 75.84 percent, according to Gupta and Ahmed (1983), are the most favourable for P. perpusilla optimal growth and development. Temperatures greater than 43 degrees Celsius and less than 9.4 degrees Celsius are conducive to pest growth inhibition. According to Rajak et al. (1987), high humidity is associated with a low Pyrilla population, although Patil and Hapase (1992) found the inverse to be the case. According to Ganehiarachchi and Fernando (2008), the quantity of P. perpusilla produced is adversely related to rainfall and humidity but is positively associated to the minimum temperature. The first and most important step in developing environmentally friendly pest management solutions for sugarcane is to better understand the pest population with resistant from various sugarcane varieties and its interactions with abiotic and biotic elements in the crop.

The novelty of the study is that how the population of *P. perpusilla* varied on different sugarcane varieties over time, as well as the relationship between these changes and the abiotic factors at District (Charsadda and Dera Ismail Khan) for the first time in Khyber Pakhunkhwa. The use of resistant cultivars in sugarcane fields will help to reduce direct *P. perpusilla* damage and sooty moulds and enhance production yield, which is valuable to develop a successful integrated pest management (IPM) programme for the *P. perpusilla*.



OPEN DACCESS Materials and Methods

Population of sugarcane leafhopper Pyrilla perpusilla on different sugarcane varieties under field conditions

The research studies were conducted to find the population of *Pyrilla perpusilla* on 12 different sugarcane varieties under field conditions at two different districts of Khyber Pakhtunkhwa, during 2020-2021.

Experimental sites

For field experiments area was selected at Agriculture Research Station, Harichand, district Charsadda (34.2165° N, 71.7148° E) and on farmer field, district D.I. Khan (31.7448° N, 70.6217° E).

Field preparation

Plot size 36×16 m (length × width) was selected in both localities for the cultivation of sugarcane varieties (CP77/400, Jhang 59, 2086, US-633, YT-55, CPF-252, CPF-246, CPF-251, CPF-247, CPF-250, CPF-248, and CPF-249) in Feb 2020. Each variety was planted in sub-plot size 3×2 meters having 3 rows and 5plants/row. These varieties were obtained from SCRI, Mardan, and Ayub Agriculture Research Institute, Faisalabad, and was sown in a randomized complete block design (RCBD) with three replications. All the agronomic practices were kept constant throughout the growing season. Water was applied when necessary. No pesticides were applied in both locations.

Data collections

The data was recorded from Mar-Nov from fresh and ratoon crops of the year 2020 and 2021, respectively from both mentioned sites. The leaves (top, middle, and bottom) of five plants in each subplot was observed randomly for data collection every fortnight in all replications. The total mean population of *Pyrilla perpusilla* (eggs cluster and nymphs/adults) was recorded from the leaves of the plants (Ullah and Mahmood, 2007). The mean population was calculated by the following formula.

Mean number of eggs cluster,Nymph/adults = $rac{Mean \ number \ of \ eggs,Nymph/adults}{Total \ number \ of \ observed \ leaves}$

Statistical analysis

All the recorded data was statistically analysed by statistics software (Statistix 8.1) and the mean population of each month was compared by LSD test @ 5% of probability (Gomez and Gomez, 1984).

June 2023 | Volume 39 | Issue 2 | Page 497

Sarhad Journal of Agriculture

Correlation of mean population of Pyrilla perpusilla with Biotic and Abiotic factors

The recorded mean population of Pyrilla perpusilla (mentioned earlier) of each mentioned variety was correlated with biotic factors (plant morphological characters) i.e., leaf length (cm), leaf width (cm), cane length, cane diameters, and daily recorded metrological data regarding various abiotic factors (weather parameters) i.e., relative humidity, temperature (Min and Max) and rain fall from the meteorological observatory of districts (Charsadda) from the arrival of the pest (Pyrilla perpusilla) till the end of the experimental period in both the areas of the research field.

Analysis of recorded data

All the recorded data was analysed through statistical software IBM-SPSS using Pearson's Correlation coefficient @ 0.01 probability.

Results and Discussion

Mean number of P. perpusilla (eggs clusters and nymphs/ adults) leaf¹ on different sugarcane varieties at Charsadda during 2020–21

The results present in table-1 shows that the mean number of Pyrilla perpusilla (egg clusters leaf-1) on different sugarcane varieties during 2020 was statistically significant at Charsadda. The mean number of Pyrilla perpusilla (egg clusters leaf-¹) on different sugarcane varieties was maximum (3.78 clustersleaf⁻¹) on sugarcane variety CPF- 252 followed by US-633, CPF-247 and CPF-248 with (3.31, 3.28 and 2.90 eggs cluster leaf⁻¹), respectively. The minimum (1.96 egg cluster leaf⁻¹) was recorded on sugarcane variety CPF-249. The mean number of Pyrilla perpusilla (egg clusters leaf⁻¹) on different sugarcane varieties was statistically significant during 2021. The mean number of *P. perpusilla* (eggs clusters leaf⁻¹) on different sugarcane varieties was minimum (2.08 eggs clusters leaf⁻¹) were recorded on sugarcane variety CPF-249 followed by CP 77/400, CPF-246 and YT-55 with mean number of 2.15, 2.26, and 2.27 eggs clusters leaf⁻¹, respectively (Table 2). While the maximum mean number (3.98 eggs clusters leaf⁻¹) were recorded on sugarcane variety CPF-252.

The mean number of *Pyrilla perpusilla* (nymphs/adults leaf⁻¹) on different sugarcane varieties at Charsadda shows statistically significant difference, during 2020 (Table 1). The highest mean number (15.48 nymphs/

adults leaf⁻¹) were noted on sugarcane variety CPF-252 followed by sugarcane variety US-633, CPF-247, and CPF-250 with 14.76, 14.50 and 11.34 (nymphs/ adults leaf⁻¹), respectively. While the lowest mean number (7.89 nymphs/adults leaf⁻¹) were recorded on sugarcane variety CPF-249. Similarly, during 2021 the mean number of *Pyrilla perpusilla* (nymphs/adults leaf⁻¹) on different sugarcane at Charsadda was also statistically significant. The minimum mean number (8.32 nymphs/adults leaf⁻¹) was recorded on sugarcane variety CPF-249 followed by CP-77/40, CPF-246 and YT-55 with (8.58, 9.64 and 10.22 nymphs/ adults leaf⁻¹), respectively. While the maximum mean number (16.34 nymphs/adults leaf⁻¹) were recorded on sugarcane variety CPF-252.

Table 1: Mean number of P. perpusilla (eggs clusters and nymphs/adults) leaf⁻¹ on different sugarcane varieties at Charsadda during 2020–21.

Sugarcane	Eggs cluster leaf ⁻¹		Nymphs/adults leaf ⁻¹	
varieties	2020	2021	2020	2021
CP77/400	2.02 gh	2.15 c	8.09 d	8.58 d
Jhang 59	2.50 de	2.6 de	10.36 bc	10.96 bc
2086	2.27 e-g	2.40 e-g	9.95 bc	10.47 bc
US-633	3.31 b	3.49 b	14.76 a	15.55 a
YT-55	2.14 f-h	2.27 f-h	9.68 c	10.22 c
CPF-246	2.14 f-h	2.26 f-h	9.14 cd	9.64 cd
CPF-247	3.28 b	3.46 b	14.50 a	15.29 a
CPF-248	2.90 c	3.06 c	9.68 c	10.25 c
CPF-249	1.96 h	2.08 h	7.89 d	8.32 e
CPF-250	2.76 cd	2.91 cd	11.34 b	11.94 b
CPF-251	2.35 ef	2.48 ef	9.78 c	10.38 c
CPF-252	3.76 a	3.98 a	15.48 a	16.34 a
LSD	0.6797	0.7000	1.4373	1.5175

Means followed by different letter(s) are significantly different from each other ($p \le 0.05$).

Mean number of P. perpusilla (eggs clusters and nymphs/ adults) leaf¹ on different sugarcane varieties at Dera Ismail Khan during 2020–21

The results regarding the mean number of *Pyrilla perpusilla* (eggs and nymphs/adults leaf⁻¹) on different sugarcane varieties during 2020-21 at Dera Ismail Khan are present in Table 2 which shows statistical significant difference. During 2020, the mean number of *Pyrilla perpusilla* (egg clusters leaf⁻¹) shows that the highest mean number (3.61 egg clusters leaf⁻¹) were recorded on sugarcane variety CPF-252, followed by CPF-247 (3.14 egg clusters leaf⁻¹), CPF-250 (2.64 egg clusters leaf⁻¹) and Jhang-59 (2.38 egg clusters

leaf⁻¹). While, the lowest mean number (1.88 egg Clusters leaf⁻¹) were recorded on sugarcane variety CPF-249. The results regarding 2021 at Dera Ismail Khan, shows that the mean number of *P. perpusilla* (egg clusters leaf⁻¹) were maximum (3.86 egg clusters leaf⁻¹) on sugarcane variety CPF-252. Followed by CPF-247, US-633 and CPF-250 with (3.37, 3.36 and 2.83 egg clusters leaf⁻¹), respectively. While, the minimum mean number (2.02 egg clusters leaf⁻¹) were recorded on sugarcane variety CPF-249.

Table 2: Mean number of P. perpusilla (eggs cluster and Nymphs/adults) leaf¹ on different sugarcane varieties at Dera Ismail Khan during 2020–21.

Sugarcane	Eggs cluster leaf-1		Nymphs/Adults leaf ⁻¹	
varieties	2020	2021	2020	2021
CP77/400	1.92 g	2.12 f	7.79 d	8.29 d
Jhang 59	2.38 de	2.54 d	9.94 bc	10.56 bc
2086	2.12 e-g	2.27d-f	9.56 bc	10.10 bc
US-633	3.13 b	3.36 b	14.18 a	14.99 a
YT-55	2.13 e-g	2.29d-f	9.28 c	9.84 c
CPF-246	2.05 fg	2.19 ef	8.78 cd	9.30 cd
CPF-247	3.14 b	3.37 b	13.92 a	14.74 a
CPF-248	2.75 с	2.94 c	9.30 c	9.88 c
CPF-249	1.88 g	2.02 g	7.50 e	8.01 e
CPF-250	2.64 cd	2.83 c	10.88 b	11.50 b
CPF-251	2.23 ef	2.39 de	9.40 c	10.03 bc
CPF-252	3.61 a	3.86 a	14.96 a	15.75 a
LSD	0.6515	0.6912	1.3602	2.9182

Means followed by different letter(s) are significantly different from each other ($p \le 0.05$).

Moreover, the mean number of Pyrilla perpusilla (nymphs/adults leaf⁻¹) on different sugarcane varieties at Dera Ismail Khan also shows significant difference during 2020-21 (Table 2). In 2020, the maximum mean number (14.96 nymphs/adults leaf⁻¹) were recorded on sugarcane variety CPF-252, followed by CPF-247, CPF-250 and Jhang-59 with 13.92, 10.88 and 9.94 nymphs/adults leaf⁻¹, respectively. While the minimum mean number (7.50 nymphs and adults leaf⁻¹) were recorded on sugarcane variety CPF-249. In 2021, the overall mean number of Pyrilla perpusilla (nymphs/adults leaf⁻¹) on different sugarcane varieties (Table 2) was statistically significant. The maximum mean number (15.75 nymphs/adults leaf-1) were recorded on sugarcane variety CPF-252, followed by US-633, CPF-247 and CPF-250 with 14.99, 14.74 and 11.50 nymphs/adults leaf⁻¹, respectively. While the minimum mean number (8.1 nymphs/adults leaf-



¹) were recorded on sugarcane variety CPF-249.

Variation in mean number of Pyrilla perpusilla (egg clustres and nymph/adult leaf¹) with abiotic factors at Charsadda, 2020

The comparison of means data, regarding the P. perpusilla (egg clusters and nymph/adult leaf-1), at various months of observation with a biotic factor, on sugarcane during 2020 at Charsadda are presented in Figure 1. The results revealed that during March mean number of *P. perpusilla* were (0.92 egg clustersleaf⁻¹ and 2.45 nymph / adult leaf⁻¹) with max. temp (23.4 °C), min. temp (11.9 °C), average temp (17.65 °C), R.H (47 %) and rain fall (72 mm). The mean number of *P. perpusilla* significantly ascend during the months of April (1.31 egg clustersleaf⁻¹ and 2.89 nymph and adult leaf-1), May (1.82 egg clustersleaf-1 and 5.81 nymph/adult leaf⁻¹) June (2.23 egg clusters leaf⁻ ¹ and 11.49 nymph/adult leaf⁻¹) and July (3.92 egg clustersleaf⁻¹ and 16.89 nymph/adult leaf⁻¹) with variations in a biotic factors. In August the peak (4.19 egg clustersleaf⁻¹ and 19.08 nymph/adult leaf⁻¹) of were recorded with max. temp (34.3°C), min. temp 24.3, average temp (29.3 °C), R.H (56 %) and rain fall (144 mm). After wards, decline trend was recorded in the mean number of P. perpusilla in month of September (4.20 egg clustersleaf⁻¹ and 17.2 nymph and adult leaf⁻¹), October (2.87 egg clustersleaf⁻¹ and 13.26 nymph/adult leaf⁻¹ and November (2.29 egg clusters leaf⁻¹ and 8.92 nymph/adult leaf⁻¹).

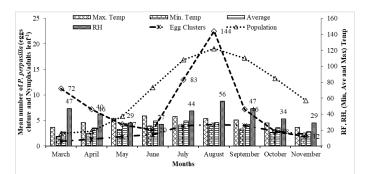


Figure 1: Variation in mean number of Pyrilla perpusilla (egg clusters and nymph/adult leaf¹) with abiotic factors at Charsadda, 2020.

Variation in mean number of Pyrilla perpusilla (egg clusters and nymph/adult leaf¹) with abiotic factors at Charsadda, 2021

The comparison of means data, regarding the *P. perpusilla* (egg clusters and nymph/adult leaf⁻¹), at various months of observation with a biotic factors on sugarcane during 2021 at Charsadda are presented in Figure 2. The results revealed that during March

June 2023 | Volume 39 | Issue 2 | Page 499

mean number of *P. perpusilla* were (1.14 egg clusters leaf⁻¹ and 2.61 nymph/adult leaf⁻¹) with max. temp (22.8 °C), min. temp (11.7 °C), average temp (17.3 °C), R.H (47 %) and rain fall (63 mm). The mean number of P. perpusilla significantly ascend during the months of April (1.38 egg clusters leaf⁻¹ and 3.04 nymph/adult leaf⁻¹), May (1.90 egg clusters leaf⁻¹ and 6.01 nymph/adult leaf⁻¹), June (2.33 egg clusters leaf⁻ ¹ and 11.98 nymph/adult leaf⁻¹) and July (4.16 egg clustersleaf⁻¹ and 17.77 nymph/adult leaf⁻¹) with variations in a biotic factors. In August the peak (4.45 egg clusters leaf⁻¹ and 19.76 nymph/adult leaf⁻¹) were recorded with maximum temp (33.9 °C), min. temp 24.5, average temp (29.2 °C), R.H (59 %) and rain fall (124 mm). After wards, significant decline trend was recorded in the mean number of P. perpusilla in month of September (4.22 egg clustersleaf⁻¹ and 17.99 nymph/adult leaf⁻¹), October (2.95 egg clusters leaf⁻¹ and 14.43 nymph/adult leaf⁻¹ and November (2.35 egg clusters leaf⁻¹ and 9.88 nymph/adult leaf⁻¹).

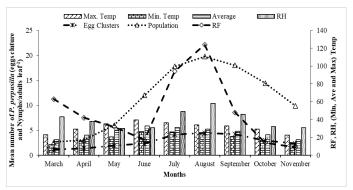


Figure 2: Variation in mean number of Pyrilla perpusilla (egg clusters and nymph/adult leaf¹) with abiotic factors at Charsadda, 2021.

Variation in mean number of Pyrilla perpusilla (egg clusters and nymph/adult leaf¹) with abiotic factors at Dera Ismail Khan, 2020

The comparison of means data regarding the *P. perpusilla* (egg clusters and nymph/adult leaf⁻¹), at various months of observation with a biotic factors, on sugarcane during 2020 at DI Khan are presented in Figure 3. The results revealed that during March mean number of *P. perpusilla* were (0.82 egg clusters leaf⁻¹ and 2.30 nymph/adult leaf⁻¹) with max. temp (31.1 °C), min. temp (17.2 °C), average temp (24.6 °C), R.H (65 %) and rain fall (32 mm). The mean number of *P. perpusilla* significantly ascend during the months of April (1.26 egg clusters leaf⁻¹ and 2.72 nymph/adult leaf⁻¹), May (1.74 egg clusters leaf⁻¹ and 5.82 nymph/adult leaf⁻¹) and July (3.73 egg

clusters leaf⁻¹ and 16.16 nymph/adult leaf⁻¹) with variations in a biotic factors. In August the peak (4.02 egg clusters leaf⁻¹ and 18.75 nymph/adult leaf⁻¹) of were recorded with max. temp (38.9) °C, min. temp 24.4, average temp (30.4 °C), R.H (74%) and rain fall (113 mm). After wards, significant decline trend was recorded in the mean number of *P. perpusilla* in month of September (3.78 egg clusters leaf⁻¹ and 16.59 nymph/adult leaf⁻¹), October (2.78 egg clustersleaf⁻¹ and 12.62 nymph/adult leaf⁻¹ and November (2.22 egg clusters leaf⁻¹ and 8.46 nymph/adult leaf⁻¹).

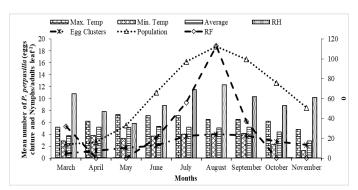


Figure 3: Variation in mean number of Pyrilla perpusilla (egg clusters and nymph/adult leaf⁻¹) with abiotic factors at Dera Ismail Khan, 2020.

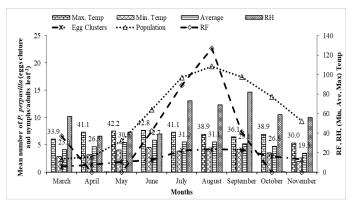


Figure 4: Variation in mean number of Pyrilla perpusilla (egg clusters and nymph/adult leaf⁻¹) with abiotic factors at Dera Ismail Khan, 2021.

Variation in mean number of Pyrilla perpusilla (egg clusters and nymph/adult leaf¹) with abiotic factors at Dera Ismail Khan, 2021

The comparison of means data, regarding the *P. perpusilla* (egg clusters and nymph/adult leaf⁻¹), at various months of observation with a biotic factors, on sugarcane during 2021 at DI Khan are presented in Figure 4. The results revealed that during March mean number of *P. perpusilla* were (1.08 egg clusters leaf⁻¹ and 2.41 nymph/adult leaf⁻¹) with max. temp (33.9 °C), min. temp (16.0 °C), average temp (23.0 °C), R.H (57 %) and rain fall (37 mm). The mean number of *P. perpusilla* significantly ascend during the months

June 2023 | Volume 39 | Issue 2 | Page 500

of April (1.39 egg clusters leaf⁻¹ and 2.84 nymph/ adult leaf⁻¹), May (1.88 egg clusters leaf⁻¹ and 5.79 nymph/adult leaf⁻¹) June (2.26 egg clusters leaf⁻¹ and 11.44 nymph/adult leaf⁻¹) and July (3.97 egg clusters leaf⁻¹ and 17.34 nymph/adult leaf⁻¹) with variations in a biotic factors. In August the peak (4.08 egg clusters leaf⁻¹ and 19.36 nymph/adult leaf⁻¹) of were recorded with max. temp (38.9) °C, min. temp 23.00, average temp (31.1 °C), R.H (74%) and rain fall (127 mm). After wards, significant decline trend was recorded in the mean number of *P. perpusilla* in month of September (4.07 egg clusters leaf⁻¹ and 17.43 nymph/ adult leaf⁻¹), October (2.92 egg clustersleaf⁻¹ and 13.81 nymph and adult leaf⁻¹ and November (2.34 egg clustersleaf⁻¹ and 9.33 nymph and adult leaf⁻¹).

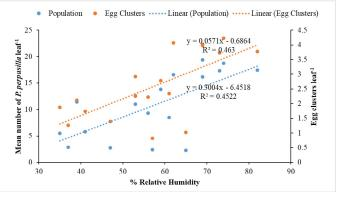


Figure 5: Relation between relative humidity and mean number of *P. perpusilla leaf*¹.

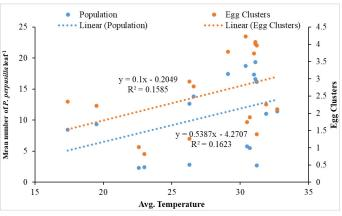


Figure 6: Relation between relative Avg. Temperature and mean number of P. perpusilla leaf¹.

Correlation between mean number of Pyrilla perpusilla (egg clusters and nymph/adult leaf¹) with abiotic factors (Relative humidity, average temperature and rainfall)

The correlations between mean number of *Pyrilla perpusilla* (egg clusters and nymph/adult leaf⁻¹) with abiotic factors are present in Figures 5, 6 and 7 which shows a significant positive correlation. The increase in relative humidity increases the *P. perpusilla* (nymph/ adult leaf⁻¹) as well as their capacity to lay eggs with



 r^2 = 0.45 and 0.47, respectively (Figure 5). The increase in average temperature also show positive correlation between *P. perpusilla* ((nymph/adult leaf⁻¹) r² =0.16 and eggs leaf⁻¹ r² =0.15 (Figure 6). Moreover, positive correlation is found between mean number of *Pyrilla perpusilla* (egg clusters, nymph/adult leaf⁻¹) with r² = 0.44 and 0.45, respectively, with rainfall (Figure 7).

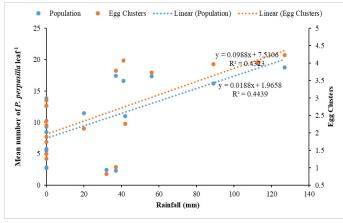


Figure 7: Relation between Rainfall (mm) and mean number of P. perpusilla leaf¹.

Variation in leaf length of different sugarcane varieties at Charsadda and Dera Ismail Khan (DI Khan) during 2021-22

The variation in leaf length of different sugarcane varieties is presented in Figure 8. It can be elaborated from the results that there is significant variation in leaf length of different sugarcane varieties. Maximum leaf length (69.00 cm) was recorded from CPF-247 at DI Khan during 2020 followed by CPF-252 (68.66 cm) at DI Khan during 2021, CPF-250 (68.00 cm) DI Khan 2020, CPF-252 (67.66 cm) at DI Khan 2020, CPF-252 (67.33 cm) at Charsadda 2020. While the minimum leaf length (57.33 cm) was recorded from sugarcane variety CPF-248 during 2021 at Charsadda.

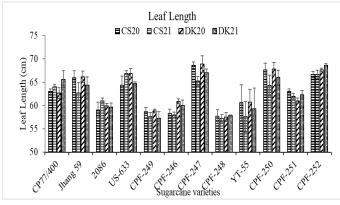


Figure 8: Variation in leaf length of different sugarcane varieties at DI Khan and Charsadda during 2021–22.

Variation in leaf width of different sugarcane varieties Charsadda and Dera Ismail (DI Khan) Khan during 2021-22

The variation in leaf width of different sugarcane varieties is presented in Figure 9. It can be assessed from the results that there is significant variation in width of sugarcane leaf of different varieties. Maximum leaf width (4.20 cm) was noted from CPF-252 at DI Khan during 2020 and 2021 that is eloquently greater than all other varieties grown at both locations which is followed by same variety (4.10 cm) during 2020 at Charsadda, CPF-250 (3.93 cm) in DI Khan during 2021 and CPF-252 (3.80 cm) in Charsadda. The minimum leaf width (2.70 cm) was recorded from sugarcane variety 2086 in DI Khan during 2020.

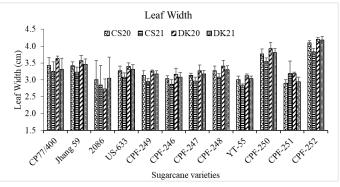


Figure 9: Variation in leaf width of different sugarcane varieties at DI Khan and Charsadda during 2021-22.

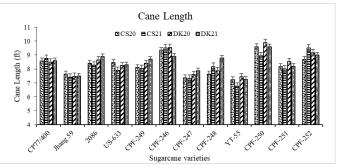


Figure 10: Variation in Cane Length of different sugarcane varieties at DI Khan and Charsadda during 2021-22.

Variation in cane length of different sugarcane varieties at Charsadda and DI Khan during 2021-22

The variation in cane length of different sugarcane varieties is presented in Figure 10. It can be elaborated from the results that there is significant variation in length of sugarcane cane of different varieties. Maximum mean length (9.90 ft) was recorded from sugarcane variety CPF-250 during 2020 in DI Khan followed by the same sugarcane variety with length (9.60 ft) during 2020 in Charsadda, CPF-246 (9.53 ft) during 2020 in DI Khan, CPF-246 (9.50 ft) during



2021 in Charsadda and CPF-250 (9.46 ft) during 2021 in DI Khan. While, the minimum cane length (6.90 ft) was recorded from YT-55 during 2021 in Charsadda.

Variation in cane diameter of different sugarcane varieties at DI Khan and Charsadda during 2021–22

The variation in cane diameter of different sugarcane varieties is presented in Figure 11. Significant variation was recorded in diameter of sugarcane cane of different varieties. Maximum diameter (3.20 cm) was observed from Jhang-59 at Charsadda during 202 that is at par with sugarcane variety 2086 (3.20 cm) at Charssada during 2021 but eloquently greater than all other varieties grown at Charsadda and DI Khan during 2020 and 2021. This was followed by Jhang-59 (3.13 cm) at Charsadda during 2020, CPF-247 (3.13 cm) at DI Khan during 2020, 2086 (3.10 cm) at Charsadda during 2020 and, YT-55 and CPF-250 (3.10 cm) at DI Khan during 2020. While the minimum diameter (2.20 cm) was recorded at CPF-246 during 2021.

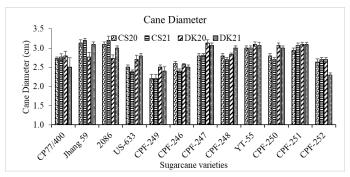


Figure 11: Variation in Cane Diameter of different sugarcane varieties with at DI Khan and Charsadda during 2021-22.

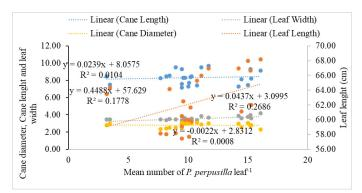


Figure 12: Correlation between mean number of P. perpusilla leaf¹ and sugarcane morphological parameters.

Correlation of P. perpusilla (eggs cluster and nymph/adults leaf¹) with morphological characteristics of sugarcane Correlation of mean P. perpusilla (eggs and nymph/ adults leaf¹) with morphological characteristics (leaf length, leaf width, cane length and cane diameter)

June 2023 | Volume 39 | Issue 2 | Page 502

of sugarcane shown in Figure 12, 13. The correlation between *P. perpusilla* (eggs cluster and nymph/adults leaf⁻¹) and leaf length was recorded significantly positive with $r^2 = 0.57$ and 0.42, respectively. Significantly positive correlation were also recorded between leaf width and *P. perpusilla* (eggs/ nymph and adults leaf⁻¹) with $r^2 = 0.68$ and 0.5183, respectively. Moreover, the correlation between can length and *P. perpusilla* (eggs cluster and nymph/adults leaf⁻¹) was statistically non-significantly positive with $r^2 =$ 0.42 and 0.10, respectively. The correlation between the cane diameter and *P. perpusilla* (eggs cluster and nymph/adults leaf⁻¹) were recorded negatively nonsignificant with $r^2 = -0.25$ and 0.029, respectively.

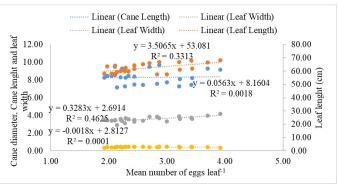


Figure 13: Correlation between mean number of eggs leaf¹ and sugarcane morphological parameters.

Sugarcane is a major cash crop for most of the farmer in Pakistan. Every year, the country's requirement for sugar production upsurges. Farmers have several challenges in achieving high output. Insect pests, in particular *Pyrilla perpusilla* is a key constraint in its production, which is primarily suppressed by various chemical pesticides; however, resistance to these insecticides has been observed in the last decades. One the safe alternative is the use such of varieties, which shows resistant against this ruinous pest.

For this purpose, experiments were conducted to test different sugarcane varieties i.e., CP77/400, Jhang 59, 2086, US-633, YT-55, CPF-252, CPF-246, CPF-251, CPF-247, CPF-250, CPF-248, and CPF-249 against *P. perpusilla* in district Charsadda and Dera Ismail Khan during the year 2020 and 2021 and also to correlate the mean number of *P. perpusilla* with biotic and biotic factors. The results of the experiment regarding the mean number of *P. perpusilla* (eggs/ nymphs and adults leaf⁻¹) revealed that both the number of egg clusters and nymph/ adults that were counted on each leaf were significantly different among all the tested sugarcane varieties that were evaluated

during the entirety of the study period (2020-2021). In both locations (Charsadda and Dera Ismail Khan), significant maximum mean number of (egg clusters and nymph/ adults) leaf⁻¹ were recorded on sugarcane variety CPF-252 while the minimum mean number (egg clusters and nymph/ adults) leaf⁻¹ were recorded on sugarcane variety CPF-249 during the studied years. These results are agreed with Prince (2020) who screened seven sugarcane varieties against P. perpusilla in district Rahimyar Khan from April-December, 2020 and concluded that sugarcane varieties (J69, UP286, CP70 and UP272 are less susceptible to P. perpusilla as compared to CPF-237, UP234 and UP235. The results of the present research results are also in line with Rasul et al. (2014) who evaluated different sugarcane varieties against P. perpusilla and reported significantly differences in mean number of *P. perpusilla* leaf⁻¹ among the evaluated sugarcane varieties. Similarly, the results of this study are also at par with Chaudhary et al. (1999), Kishore et al. (2002), and Shrivastava et al. (2003), who examined different sugarcane varieties and specified the susceptible and resistant varieties against P. perpusilla.

Moreover, the results regarding the mean number of P. perpusilla (egg/nymphs and adults leaf⁻¹) during different months revealed significant difference during both years of the study at both locations. Initially, the mean number of *P. perpusilla* were recorded low (during March) which increased significantly to the peak till the month of August. Afterwards, mean number of *P. perpusilla* regularly decline in followed months till November. These findings are in line with Kumar et al. (2006) who studied the population dynamics of P. perpusilla and reported the peak activity of this pest in the August. The results are also at par with Rana et al. (2002) who recorded the population dynamics of P. perpusilla and reported that the first appearance of *P. perpusilla* in March, which reached to peak in August then gradually decline till the November. These findings are also in line with Ganehiarachchi and Fernendo (2008) who found the maximum population of *P. perpusilla* in July-August. The current results are also at par with Chaudhary et al. (2014) who also finds the highest population of P. perpusilla in the July and August which then decline in the September and followed months. According to Mishra (2005), the environmental conditions of July and August accelerate the multiplication of P. perpusilla in most of the sugarcane growing areas. Chaudhary and Sharma (1990) recorded the peak

activity of *P. perpusilla* in the 2nd fortnight of August which started decrease till the last week of September. Similarly, Mahesh et al. (2019) studied population of *P. perpusilla* for three years and reported the peak abundance of this pest during August and September. The variations in the appearance and peak activity of *P. perpusilla* during different time of the year may due to differences in areas climatic conditions (Joshi et al., 2018). Ullah and Khalid (2007) reported the peak activity of P. perpusilla in November. Similarly, Hugar et al. (2002) found the peak of P. perpusilla in 2nd fortnight of September. During the experimental study in Harvana, the highest abundance of P. perpusilla were recorded in the July Chauhary et al. (1987). Correspondingly, Joshi et al. (2018) noticed the maximum activity of *P. perpusilla* in the last week of September and 1st week of October.

Furthermore, in the present results the correlation between mean numbers of P. perpusilla (eggs clusture/ nymphs and adults leaf-1) and a biotic parameters (humidity, average temperature and rainfall) were stuied which results reveals that there was significantly positive correlation between mean numbers of P. *perpusilla* (eggs/nymphs and adults leaf⁻¹) and a biotic parameters (humidity and rainfall. These findings are in line with those of Chaudhary et al. (2014) who reported positive significant correlation between P. perpusilla population with relative humidity and average rainfall. In the present study, raise in average temperature also shows significant positive correlation with P. perpusilla (eggs and nymphs/adults) population leaf⁻¹. These results are also agreed with Choudhary et al. (2014) reported that raise in average temperature ranging from 24-32 °C accelerate the population build-up of P. perpusilla. The results regarding the average temperature are also at par with Rana et al. (2002) whose results revealed that raise in average temperature boasted *P. perpusilla* population. Similarly, these results of the current research are also in line with Joshi et al. (2018) who reported the significant positive correlation between P. perpusilla (eggs and nymphs/ adults) with temperature, humidity. There is also disagreed with Joshi et al. (2018) with their results regarding the negative effect of rainfall on the population *P. perpusilla* but results are agreed with the positive correlation of *P. perpusilla* (eggs) with rainfall. Mahesh et al. (2019) also reported significant positive correlation of *P. perpusilla* population with humidity.

Moreover, the correlation between P. perpusilla (eggs



clusters and nymph/adults leaf⁻¹) and leaf length was found significantly positive with $r^2 = 0.57$ and 0.42, respectively. Significantly positive correlation were also recorded between leaf width and P. perpusilla (eggs clusters/ nymph and adults leaf⁻¹) with $r^2 = 0.68$ and 0.5183, respectively. Similarly, the correlation between can length and P. perpusilla (eggs/ nymph and adults leaf⁻¹) was positively non-significantly with $r^2 =$ 0.42 and 0.10 respectively. The correlation between the cane diameter and P. perpusilla (eggs/ nymph and adults leaf⁻¹) were recorded negatively non-significant with r^2 = -0.25 and 0.029, respectively. The increasing population of P. perpusilla negatively influences different morphological properties of sugarcane crop. These results are in line with Rasul et al. (2014) who reported significantly positive correlation between sugarcane cane length and leaf width with Pyrilla perpusilla population and non-significant correlation between leaf length and cane diameter. Our studies are at par with Kumarasinghe et al. (2001) who stated that sugarcane leaf morphological characters effect the behaviour of *P. perpusilla* population build-up. Likewise, the current results are at par with those of Deepak et al. (1999), who reported that canelength and cane-diameter showed a non-significant correlation with the leafhopper population in contrast to the current studies, which showed that canediameter showed a non-significant while cane-length showed a significant positive correlation with the pest-population. The current investigation is in line with those of Madan (2001), who reported that who found that P. perpusilla prefers varieties with broad leaves over those with minimum leaf width and with hard midribs.

Conclusions and Recommendations

Pyrilla perpusilla mostly attacked on CPF-252 due to its most preference by pest while CPF-249 variety showed least preference to *P. perpusilla* attack in both location and both years of the study (2020-2021). The peak activity of *P. perpusilla* (eggs clusture and nymphs/adults) was noted in the August at both locations. Significantly, positive correlation was recorded between *P. perpusilla* (eggs clusture and nymphs/adults) population infestation and average abiotic factors (temperature, humidity and rainfall). The correlation between leaf length and leaf width with *P. perpusilla* (eggs clusture and nymphs/adults) was significantly positive, the correlation of *P. perpusilla* (eggs clusture and nymphs/adults) with cane length was non-significant but positive while negative nonsignificant correlation was found between *P. perpusilla* (eggs clusture and nymphs/adults) population and cane diameter.

The uses of resistant sugarcane variety is effective method for the suppression of *P. perpusilla* population. It is recommended for the growers that Sugarcane variety CPF-249 shows comparatively less *P. perpusilla* population, which can be combine in future, IPM programmes for the clampdown of *P. perpusilla* infestation.

Acknowledgement

All the authors highly acknowledge the National Agricultural Research Council, Islamabad and Agriculture Research Station, Harichand, Charsadda, for providing all the available resources for conducting the research studies.

Novelty Statement

Novelty of the study is to test different sugarcane varieties against *Pyrilla perpusilla* and the effect of biotic and a abiotic parameters on the population build-up of this pest for first time in two districts of Khyber Pakhtunkhwa.

Author's Contribution

Imtiaz Khan: Conducted the experiment and wrote the manuscript.

Bashir Ahmad: Designed and supervised the experiment.

Ahmad ur Rahman Saljoqi: Technically overviewed the manuscript.

Shah Alam Khan: Reviewed the manuscript.

Javed Khan: Supervised the field work.

Muhammad Azim Khan: Analyzed data.

Conflict of interest

The authors have declared no conflict of interest.

References

Ahmad, S., S. Saleem, M. Zubair, I.A. Khalil, K. Sohil and Z.U. Rehman. 2012. Farmer response and yield response of sugarcane in Jhang and Sargodha districts. Sarhad J. Agric. 28(2): 237-

- Allen, C.J., M.J. Mackay, J.H. Aylward and J.A. Cambell. 1997. New technologies for sugar milling and By-product modification. In: Intensive sugarcane production: Meeting the challenges beyond 2000, B A Keating. JR Wilson, (eds.) CAB International, Wallingford, UK. pp. 267-285.
- Ansari, M.A., A.D. Pawar, S.N. Ahmed and T. Nagaraja. 1989. Sugarcane *Pyrilla* control by the use of *Epiricania melanoleuca* (Fletcher) in Karnataka. Plant Prot. Bull., 41(1-2): 28-30.
- Anshri, S., H. Singh and S. Ansari. 2019. Effect of the population of *Pyrilla perpusilla* Walker (Homoptera: Lophopidae) on the growth of sorghum (*Sorghum bicolor*). Ann. Entomol., 37(2): 127-130.
- Anwar, T., A. Jabbar, F. Khalique, S. Tahir and M.A. Shakeel. 1992. Plants with insecticidal activities against four major insect pests in Pakistan. Trop. Pest Manag., 38(4): 431-437. https://doi. org/10.1080/09670879209371742
- Aslam, A.F.M., S. Sultana, F.F. Rain, S. Sarker, S.R. Das, A. Siddika and A.J. Howlader. 2019. Molecular characterization and identification of three stored grain pests based on mitochondrial cytochrome C oxidase subunit I (COI) gene sequences. Bangladesh J. Zool., 47(1): 1-11. https://doi.org/10.3329/bjz.v47i1.42016
- Avasthy, P.N., 1973. Leaf hopper (*Pyrilla perpusilla* Walker) of sugarcane. Indian Sugar, 23: 11-14.
- Bal, R.S., Z.S. Dhaliwal and S.S. Bains. 1990.
 Biological effects of parasitism by *Epiricania melanoleuca* (Fletcher) on *Pyrilla perpusilla* (Walker). J. Biol. Contr., 4(2): 77-79.
- Bal, R.S., Z.S. Dhaliwal and S.S. Bains. 1995. Comparative rates of population growth of *Pyrilla perpusilla* (Walker) and its Ectoparasitoid, *Epiricania melanoleuca* (Fletcher) under laboratory conditions. Biol. Contr., 9(1): 1-4.
- Chand, P., A. Kumar and N. Kumar. 2018. Potential of natural enemy, *Epiricania melanoleuca* and *Tetrastichus pyrillae* against leaf hopper under sugarcane agro ecosystem in Bihar. J. Entomol. Zool. Stud., 6(4): 1220-1225.
- Chaudhary, A.K., A.P. Singh, A. Chatterjee and K.D. Deepak. 1999. Varietal preference of leaf hopper, *Pyrilla perpusilla* in sugarcane. Crop. Res. Hisar., 17(3): 399-402.
- Chaudhary, J.P., S.K. Kaushik, R. Singh and K.K. Mrig. 1987. Role of natural enemies in the

suppression of sugarcane leafhopper, *Pyrilla perpusilla* (Walker). FAO Plant Prot. Bull., 35(1): 15-19.

- Chaudhary, N.A. and M.A. Ansari. 1988. Insect pests of sugarcane in Pakistan. Progr. Farm., 8: 10-18.
- Chaudhary, R.N. and Sharma, V.K. 1990. A note on *Pyrilla perpusilla* Walker on maize. Indian J. Plant Protect., 18: 113–114
- Choudhary, A.K., P.K. Amrate and A. Chatterjee. 2014. An unusual incidence and population dynamics of sugarcane leaf hopper, *Pyrilla perpusilla* (Walk) and its natural enemies in Madhya Pradesh, India. Ecol. Environ. Conserv., 20: 337-342.
- Deepak, K.D., A.K. Chaudhary and A.P. Singh, 1999. Screening of some promising mid-late sugarcane genotypes against leaf hopper, *Pyrilla perpusilla*. Crop. Res. Hisar., 17(1): 125-128.
- Dent, D., 1991. Insect pest management Oxon: CAB International. pp. 604.
- Dhaliwal, Z.S. and S.S Bains. 1983. A laboratory technique for rearing sugarcane leaf hopper *Pyrilla perpusilla* (Walker). Uttar Pradesh J. Zool., 3: 164-165.
- FAO, 2017. FAOSTAT database. Food and agriculture organization of the United Nations, Rome. Available online at: http://www.fao.org/faostat/en/#data/QC.
- FAO, 2018. FAOSTAT database. Food and agriculture organization of the United Nations, Rome. Available online at: http://www.fao.org/faostat/en/# data/QC.
- FAO, 2019. FAOSTAT Database. Food and agriculture organization of the United Nations, Rome. Available online at: http://www.fao.org/faostat/en/#data/QC.
- Fennah, R.G., 1963. The species of Pyrilla (Fulgoroidea: Lophopidae) in Ceylon and India. Bull. Entomol. Res. 53: 715-735. https:// doi.org/10.1017/S0007485300048446
- Fletcher, T.B., 1914. Report of the imperial entomologist. Rep. Agric. Res. Inst. College, Pusa, 14: 62-75.
- Ganehiarachchi, G.A.S.M. and I.V.S. Fernando. 2006. Biology of *Pyrilla perpusilla* Walker (Homoptera: Lophopidae), a pest of sugarcane in the wet zone of Sri Lanka. J. Entomol., 3: 26-33. https://doi.org/10.3923/je.2006.26.33
- Ganehiarachchi, G., and I.V.S. Fernando, 2008. Partial age specific life tables of sugarcane



planthopper, *Pyrilla perpusilla* Walker (Homoptera: Lophopidae) in the wet zone of Sri Lanka. J. Entomol. Res. 32(2): 89-97.

- Gangwar, S.K., D.C. Srivastava, R.K. Tewari, M.R. Singh and D.C. Rajak. 2008. Management of *Pyrilla perpusilla* Walker in sugarcane with ecto-parasitoid *Epiricania melanoleuca* Fletcher, during epidemics in sub-tropical Ind. Sugar Tech., 10(2): 162-165. https://doi.org/10.1007/ s12355-008-0029-6
- Gomez, K.A. and A. Gomez. 1984. Statistical procedure for agricultural research—Hand Book. John Wiley & Sons, New York.
- GoP, 2019. Economic survey of Pakistan (2017-18). Economic advisor's wing, ministry of finance, Islamabad. pp. 13-32.
- Gupta, B.D. and P.N. Avasthy. 1959. Some recommendations for the control of sugarcane pests in India Part I: Sugarcane leaf hopper *Pyrilla perpusilla* Wlk. Indian J. Sugarc. Res. Dev. 3: 78-83.
- Gupta, M. and I. Ahmad. 1983. Morphology of the Indian sugarcane leaf hopper, *Pyrilla perpusilla* Walker. Folia Morphol., 31: 325-330.
- Hassan, S.A., 1993. The mass rearing and utilization of *Trichogramma chilonis* to control lepidopteran pests: Achievements and outlook. Pestic. Sci., 37(4): 387-391. https://doi.org/10.1002/ps.2780370412
- Hugar, P. S., Rachappa, V. and Rajendra, H. 2002. Population dynamics of sugarcane leafhopper, *Pyrilla perpusilla* (Walker) and its natural enemies in Northern Karnataka. Res. Manag. Pl. Protec., Hyderabad, India. 2: 26-29.
- Irshad, M., 2001. Distribution, hosts, ecology and biotic potentials of coccinellids of Pakistan. Pak. J. Biol. Sci., 4(10): 1259-1263. https://doi. org/10.3923/pjbs.2001.1259.1263
- Joshi, B., V.K. Soni and D.K. Rana. 2018. Population status of sugarcane leaf hopper, *Pyrilla perpusilla* (Walk.) and its natural enemies at Kabirdham District of Chhattisgarh, India. Int. J. Curr. Microbiol. App. Sci., 7(3): 250-255. https://doi. org/10.20546/ijcmas.2018.703.029
- Joshi, R.K. and S.K. Sharma. 1989. Augmentation and conservation of *Epiricania melanoleuca* Fletcher, for the population management of sugarcane leafhopper, *Pyrilla perpusilla* Walker, under arid conditions of Rajasthan. Ind. Sugar., 39(8): 625-628.
- Joshi, R.K. and S.K. Sharma. 1992. Seasonal

parasitization and carryover of *Epiricania melanoleuca* Fletcher, an ecto-parasite of *Pyrilla perpusilla* Walker, under arid conditions. Ann. Arid Zone, 31(1): 33-35.

- Khan, M. and A. Kanhaya. 1988. Population dynamics of *Epiricania melanoleuca* Fletcher, a potential natural enemy of *Pyrilla perpusilla* Walker, on different cultivars of sugarcane. Ind. J. Pl. Prot., 16(1): 89-92.
- Khan, M. and I. Deshmukh. 2015. Sugar sector, JCR-VIS sector update. JCR-VIS credit rating Company limited. pp. 1-4.
- Khan, M.R. and S. Khan. 1966. Bionomics and control of *Pyrilla perpusilla* distant in Peshawar region. Agric. Pak., 17: 385-414.
- Khanzada, A.G., 1992. An exhaustive review of research work on sugarcane top borer (*Scirophaga excerptalis* Wlk. and *Scirpophaga novella* F.) Lepidoptera: Pyraustidae). Sarhad J. Agric., 8(5): 529-539.
- Kishore, P., S.R. Babu, U. Singh and G. Rai. 2002. New sources of resistance against shoot fly, *Atherigona soccata* Rondani, stem borer, *Chilo partellus* (Swinhoe) and sugarcane leafhopper, *Pyrilla perpusilla* Walker in newly developed sorghum varieties and hybrids. J. Ent. Res. 26(2): 101-112.
- Kumar, A. and Yadav, P.R. 2006. Studies on biomass of sugarcane pest *Pyrilla perpusilla* (Walker) under Western U.P. conditions. J. Exp. Zool., 9(1): 173-180.
- Kumar, A., and S. Pal. 2019. Survey and surveillance of sugarcane insect pests under Terai zone of Northern West Bengal. J. Entomol. Zool. Stud., 7(3): 47-50.
- Kumar, T.A., V.K. Madhupriya, P.K. Srivastava, S.B. Prasad, R. Lal and G. Pratap. 2016. Detection of sugarcane grassy shoot phytoplasma (16SrXI-B subgroup) in *Pyrilla perpusilla* Walker in Uttar Pradesh, India. Phytopathogenic Mollicutes. 6(1): 56-59. https://doi.org/10.5958/2249-4677.2016.00010.4
- Kumarasinghe, N.C. and S.D. Wratten. 1993. Host plant resistance in sugarcane (*Saccharum officinarum* L.) to the lophopid plant hopper *Pyrilla perpusilla* Walker. (Horn; Lophopidae). Int. Org. Biol. Integr. Contr. Noxious Anim. Plants/ West Palaeartic Reg. Sect. Bull., 16(5): 144-154.
- Kumarasinghe, N.C., S.D. Wratten and P.C. Jepson. 2001. Morphological basis for resistance



in sugarcane to *Pyrilla perpusilla* (Homoptera: Lophopidae). Int. J. P. Manag. 7(2): 127-134. https://doi.org/10.1080/09670870151130615

- Kumarasinghe, N.C. and M.A.S.K. Ranasinghe. 1988. Effect of environmental factors on populations of the sugarcane leaf hopper *Pyrilla perpusilla* singhalensis. Proceedings of the 44th Annual Sessions of the Sri Lanka Association of Advancement of Science, pp. 70.
- Kumarasinghe, N.C. and S.D. Wratten. 1996. The sugarcane lophopid planthopper *Pyrilla perpusilla* (Homoptera: Lophopidae): A review of its biology, pest status and control. Bull. Entomol. Res. 86(05): 485–498.
- Kumari, R., H. Chand and S. Paswan. 2 https:// doi.org/10.1017/S0007485300039286 018.
 Studies on biology of sugarcane leaf hopper, *Pyrilla perpusilla* (Walker) under laboratory. Bio-Med., 29(1): 67-70.
- Mackintosh, D., 2000. Sugar milling, In: Manual of cane growing, (eds. M. Hogarth and P. Allsopp) Bureau of Sugar Experiment Stations, Indooroopilly, Australia. Pp. 369-377.
- Madan, Y.P., 2001. Integrated pest management in sugarcane. Indian-Sugar, 50(12): 867-871.
- Madan, Y.P. and J.P. Choudhary. 1995. Extent of natural parasitization of *Pyrilla perpusilla* Walker and seasonal abundance of *Epiricania melanoleuca* Fletcher. Ind. Sugar, 45(9): 683-688.
- Madan, Y.P., K.K. Mrig and J.P. Chaudhary. 1987. Effect of some semi-artificial diets on the fecundity and longevity of *Pyrilla perpusilla* Walker adults. Indian J. Entomol., 49: 496-501.
- Mahesh, P., J. Srikanth, K.P. Salin, B. Singaravelu, K. Chandran, B. Mahendran. 2019. Phenology of sugarcane leaf hopper *Pyrilla perpusilla* (Walker) (Homoptera: Lophopidae) and its natural enemies in a crop island scenario. Crop Protection. 120 (3): 151-162
- Marwat, G.N.K. and A.A. Khan. 1987. Using granules against sucking insect pests of sugarcane. Pak. J. Agric. Res., 8(1): 57-60.
- Mishra, S.R. 2005. Plant protection and pest management. Discovery Publishing House, New Delhi, India., pp. 147.
- Mohyuddin, A.I., Rahim, A. and M. Irshad. 1982. Studies on population dynamics of *Pyrilla perpusilla* (Walker), its natural enemies in Pakistan and possibilities of its control. Proceedings of the 18th Annuual Convention

of Pakistan Society of Sugar Technologists, Rawalpindi. 4-5th September; pp. 157-171.

- Mushtaq, S. and S. Akbar. 1998. Genus *Pyrilla* (Fulgoroidea: Homoptera) from Pakistan and a study into phenetic affinities of its species. Pak. J. Zool., 30(3): 255-264.
- Nawab, M., N. Memon, M.A. Shah, N.A. Shah, M.A. Prince and Saifullah. 2017. Prevalence of *Pyrilla perpusilla* Wlk. (Homoptera: Lophopidae) on sugarcane in district Rahim Yar Khan, Punjab, Pakistan. Pak. J. Entomol., 32(1): 29-32.
- Pandey, K.P., B. Mishra, M.N. Pandey, V.K. Mishra, B.M. Pandey and D.N. Singh. 2008. Ecofriendly approach for the management of sugarcane *Pyrilla perpusilla* (Walker) outbreak with the use of *Epiriciania melanoleuca* (Fletcher). Indian Sugar, 58: 19-25.
- Patel, D.R., M.B. Patel and C.B. Patel. 1993. Evaluation of granular insecticides against sugarcane leaf hopper, *Pyrilla perpusilla* Walker, on sugarcane. Gujrat Agric. Univ. Res. J., 19(1): 52-55.
- Patel, D.R., M.B. Patel and C.B. Patel. 1993. Biology of sugarcane leafhopper *Pyrilla perpusilla* Walk (Lophopidae: Homoptera) Coop. Sugar, 25: 123-126.
- Patnaik, N.C., J. N. Mohanty, B.K. Mishra and M.K. Ghode, 1990. Control of sugarcane *Pyrilla* by *Epiricania melanoleuca* (Fletcher) (Epipyropidae: Lepidoptera) in Puri District of Orissa. J. Biol. Cont., 4 (1): 15-17.
- Patre, R.S., V.K. Soni, and B. Joshi. 2017. Impact of the Various Abiotic Weather Parameters on Population of Sugarcane Leaf Hopper, *Pyrilla perpusilla* (Walk.). Trends Biosci., 10(6): 1345-1348.
- Paudel1, K., K. Bhandari, S.K. Upadhyay and A.R. Ansar. 2017. Study of sugarcane insect pests and their natural enemies in central and western Terai Region of Nepal. Agricultural Research Station, Pakhribas. Proceedings of 30th National Winter Crops Workshop 15-16 February. pp. 453.
- Pawar, A.D., M.P. Misra and J. Singh. 2002. Role of *Epiricania melanoleuca* (Fletcher) in biological control of sugarcane pyrilla, *Pyrilla perpusilla* (Walk.) outbreak, in 1999, in Western Uttar Pradesh. J. Biol. Cont. 16(1): 71-76.
- Pawar, A.D., R. Asre and B.I. Shukla. 1988. Introduction and colonization of *Epiricania*

Sarhad Journal of Agriculture

melanoleuca (Fletcher) for the bio-control of sugarcane pyrilla, in Saurasthra region of Gujarat state. Plant Prot. Bull., Ind., 40(1): 1-4.

- Prasad, J., R. Singh and A.D. Pawar. 1988. Augmentation of *Epiricania melanoleuca* for the control of *Pyrilla perpusilla* in western Uttar Pradesh. Plant Prot. Bull. Ind., 40(1): 29-31.
- Prince, M.A., 2020. Susceptibility of different sugarcane varieties (*Sachcharum Officinarum*) against Pyrilla (*Pyrilla perpusilla*) in District Rahimyar Khan, Punjab, Pakistan. 4(2): 1-4.
- PSMA, 2017. Annual report. 2017. Pakistan sugar mills association Islamabad. pp. 39-41. http:// www.psmacentre.com.
- Puri, K.D. and K. Sidharth. 2001. Effect of pyrilla epidemic (1999–2000) on sugarcane yield and sucrose. Proc 63rd Annual Convention on Sugar Technology Association, pp 60–68, New Delhi, India
- Quadri, M. A.H. and S.A. Aziz. 1950. On Indian types: Biology, life history and internal anatomy of *Pyrilla perpusilla* Wlk. Aligarh Muslim University Publisher, India, pp. 23-38.
- Rahim, A., 1989. Efficacy of different organophosphorus insecticides against sugarcane leaf hopper, *Pyrilla perpusilla* Walk. (Fulgoridea: Homoptera) outbreak in Sindh, Pakistan. Proc. Pak. Cong. Zool., 9: 15-18.
- Rahman, K.A., 1942. Sugarcane Pyrilla. Indian Farm., 3: 378-380.
- Rahman, K.A. and R. Nath. 1940. Bionomics and the control of the Indian sugarcane leaf hopper *Pyrilla perpusilla* Wlk. (Rhynchota, Fulg) in the Punjab. Bull. Entomol. Res., 31: 179-190. https://doi.org/10.1017/S0007485300004958
- Rajak, D.C. 2007. Colonization and redistribution of *Epiricania melanoleuca* Fletcher against *P. perpusilla* Walker. Ann. Pl. Prot. Sci., 15: 83-86.
- Rajak, R.L., A.D. Pawar, M.P. Misra, J. Prasad, A. Varma and G.P. Singh. 1987. Sugarcane *Pyrilla* epidemics 1985 - A case study. Plant Prot. Bull., 39: 1-9.
- Ramasubramanian, T., K. Ramaraju and R. Jayanthi. 2015. Mitochondrial cytochrome C oxidase I (MTCOI) gene-based molecular diagnostic kit for *Pyrilla perpusilla* walker (Hemiptera : Lophopidae). J. Sugarcane Res., 5(1): 58-64.
- Rana, Z A., M.S. Muhammad and A.H. Ali.
 2002. Population dynamics of *Pyrilla perpusilla*Wlk. and its parasite *Epiricania melanoleuca*(Fletcher) at Faisalabad. Pak. J. Agric. Res.,

17(3): 267-272.

- Rasul, A., Mansoor-ul-Hassan, M. Fiaz and R.R. Khan. 2014. Sustainable management of sugarcane pyrilla, *Pyrilla perpusilla* Wlk. (Homoptera: Lophopidae) by using cultural, chemical and biological practices in Punjab, Pakistan. Pak. Entomol., 36(1): 45-49.
- Sanehdeep, K., K. Vijay and D.S. Brar. 2003. Surveillance and monitoring of insect pests of sugarcane in Jalandhar and Kapurthala Districts of Punjab. Insect Environ., 9(3): 117-118.
- Sansoucy, R., G. Arts and R.A. Leng. 1988. Mollasses-urea blocks as a multinutrient supplement for ruminants. http://www.fao.org/ docrep/003/s8850e/S8850E24.htm.
- Seneviratne, J.A.U.T. and N.C. Kumarasinghe. 2002. Biological control of the sugarcane plant hopper by the moth *Epiricania melanoleuca* (Fletcher) in Sri Lanka. Sugar Tech., 4(2): 26-32. https://doi.org/10.1007/BF02956876
- Shah, H.A., and M.A. Saleem. 2002. Applied entomology. 2nd ed. Izhar Sons Printers, Lahore, pp. 92.
- Shreedha, U., R.S. Meena, P.S. Singh and R.K. Singh. 2019. Efficacy of insecticides against sugarcane leaf hopper (*Pyrilla perpusilla* Walker) under field conditions and their effect on yield. J. Entomol. Res., 43(4): 467-470. https://doi. org/10.5958/0974-4576.2019.00081.1
- Shrivastava, A.K., D.C. Srivastava, S. Solomon, M.K. Srivastava and I. Singh. 2003. Physiological characters imparting resistance to biotic and abiotic stresses in sugarcane. Sugar Tech., 5(3): 105-120. https://doi.org/10.1007/ BF02943620
- Singh, B.D., 2019. Studies of persistent toxicity of some natural products (Neem) against *Pyrilla perpusilla* (Sugarcane pest) in Bihar. Int. J. Multidis., 4(2): 1620-1623.
- Singh, B., S. Khajuria and C.S. Parsad. 2008. Biology of *Pyrilla perpusilla* Walker (Homoptera: Lophopidae) a pest of sugarcane in western plain zone of U.P. J. Exp. Zool. India, 11(2): 431-432.
- Singh, D.S., P. Sircar and S. Dhingra. 1995. Relative susceptibility of adults and nymphs of sugarcane leaf hopper *Pyrilla perpusilla* Wlk. (Lophidae: Hopmoptera). Ind. J. Ent., 57(1): 22-25.
- Singla, M.L., Z.S. Dhaliwal, M.S. Duhra and P.K. Chhuneja. 1997. Effect of band application of endosulfan on population of sugarcane



leafhopper, Pyrilla perpusilla (Walker). J. Ins. Sci., 10(2): 200-201.

- Tripathi, G.M., and R.R. Katiyar. 1998. Evaluation of some insecticides against sugarcane leaf hopper, *Pyrilla perpusilla* and its ecto-parasitoid. *Epiricania melanoleuca*. Ind. J. Entomol., 60(4): 391-395.
- Tripathi, G.M., 2004. Relative safety indices of certain insecticides to *Epiricania melanoleuca*.Fletcher for management of *Pyrilla perpusilla* Walker. Ind. J. Entomol., 66(3): 202-205.
- Ullah, M., and M. Khalid. 2007. Population dynamics of sugarcane plant hopper, *Pyrilla perpusilla* Walker (Lophopidae: Homoptera) and its natural enemies at District Mandi Bahaud-din (Punjab). Pak. J. Zool., 39(3): 153-157.
- Van Der Harvae, D.J. 1979. Plant Breeding Perspectives. Wageningen: The Netherland: Centre for Agricultural Publishing and Documentation; pp.435.

- Varma, A., 1986. The Pyrilla, Pyrilla perpusilla Walker. In: (eds. H. David, S. Easwaramoorthy and R. Jayanthi) Sugarcane entomology in India, India, Sugarcane Breeding Institute, Coimbatore. pp. 277-295.
- Wu, Z., H. Song, Y. Zhang and Z. Wang. 2016.
 Dynamic microwave-assisted extraction combined with continuous-flow micro extraction for determination of pesticides in vegetables. Food Chem., 192: 596-602. https://doi.org/10.1016/j.foodchem.2015.07.055
- Yadav, R.P., 1983. Bionomics, effectiveness and basic requirements for mass multiplication of common egg parasitoids of *Pyrilla perpusilla* Walker. PhD thesis, Haryana Agricultural University, Haryana, India, pp. 198.
- Zubair, M., S. Ahmad, A. Rasool and M.A. Farooq. 2006. Sugar crop research programme report, PARC, Islamabad, Pakistan, pp. 12.