# **Research Article**



# Seasonal Abundance of Fruit Fly, *Bactrocera* species (Diptera: Tephritidae) with Respect to Environmental Factors in Guava and Mango Orchards

# Muhammad Hamayoon Khan\*, Niaz Hussain Khuhro, Muhammad Awais, Muhammad Usman Asif and Raza Muhammad

#### Plant Protection Division, Nuclear Institute of Agriculture (NIA), Tandojam-70060, Pakistan.

Abstract | The tephritid fruit flies are the major pests of horticultural crops across the globe. In Pakistan, two fruit fly species, Bactrocera zonata (Saunders) and B. dorsalis (Hendel) cause severe qualitative and quantitative damages to various fruits. The present study was executed to record the population dynamics of these fruit fly species in guava and mango orchards with respect to meteorological factors using methyl eugenol-baited traps. The results revealed that population of both the species highly fluctuated round the year. B. zonata appeared to be the most abundant species both in mango and guava orchards as compared to B. dorsalis. The highest mean number of B. zonata (3690.57 flies/trap) was captured in August 2018 in guava orchard. From October, 2018 onward up to February 2019, population of B. zonata tended to decline with the lowest catches (122.5 and 152.8 flies/trap, respectively) in January and February, 2019. In mango orchard, peak population of B. zonata (4062.8 flies/trap) was recorded in May, 2019. Abundance of B. dorsalis in guava orchard reached to its peak (394.625 flies/trap) in August, 2018. However, in mango orchard, an increasing trend in population was observed from April onward with the highest catches of 521.4 flies/trap in June. The correlation matrix revealed a significantly positive relation among the incidence of *B. zonata* and minimum and maximum temperatures and sunshine hours whereas relative humidity (R.H.) and rainfall were found to have a negative correlation with B. zonata abundance. Correlation analysis of B. dorsalis catches with respect to meteorological data revealed a significantly positive correlation of monthly captured flies with all the climatic factors such as maximum temperature, minimum temperature, R.H. and sunshine duration except the mean monthly rainfall.

Received | August 21, 2020; Accepted | January 04, 2021; Published | March 23, 2021

Citation | Khan, M.H., N.H. Khuhro, M. Awais, M.U. Asif and R. Muhammad. 2021. Seasonal abundance of fruit fly, *Bactrocera* species (Diptera: Tephritidae) with respect to environmental factors in guava and mango orchards. *Pakistan Journal of Agricultural Research*, 34(1): 266-272. DOI | http://dx.doi.org/10.17582/journal.pjar/2021/34.2.266.272

Keywords | Bactrocera zonata, B. dorsalis, Fruits, Meteorological factors, Population, Traps

#### Introduction

The tephritid fruit flies being deleterious pests of horticultural crops are distributed worldwide (Stephen *et al.*, 2007; Rasool *et al.*, 2017; Khan *et al.*, 2019). Fruit flies are responsible for causing significant yield losses, dropping the values and creating hindrances in the exports of agricultural produces (Sarwar, 2015). Fruit flies are transported across borders with international trade of fruits and vegetables and hence are regarded as major quarantine pests (Permalloo, 1998; Peck and McQuate, 2004). The damages inflicted by the fruit flies lead to reduced farm produce and hence to limited exports



<sup>\*</sup>Correspondence | Muhammad Hamayoon Khan, Plant Protection Division, Nuclear Institute of Agriculture (NIA), Tandojam-70060, Pakistan; Email: mhkhan170@gmail.com

Seasonal abundance of fruit fly, Bactrocera species

(Khan *et al.*, 2020). The genus *Bactrocera* contain some of the highly harmful fruit fly species. About 50 species in this genus are major polyphagous pests of horticultural crops (Ali *et al.*, 1999; Vargas *et al.*, 2015) of which the *Bactrocera zonata* (Saunders) and *B. dorsalis* (Hendel) cause heavy losses to a wide range of fruits in Pakistan (Ahmad *et al.*, 2005)

Peach fruit fly, B. zonata is reported to have been originated in South and South-East Asia where it has a wide host range of about more than 50 fruits (White and Elson-Harris, 1992). In Pakistan, heavy infestation of B. zonata has been recorded in a number of fruits particularly mango, guava, citrus, banana, chiko etc. from the coastal and sub-coastal regions of Sindh and Baluchistan. It has also been recorded in and hillocks of Islamabad and different areas of Khyber Pakhtunkhwa and Punjab (Marwat et al., 1992; Khan and Naveed, 2017). Oriental Fruit fly, B. dorsalis is also one of the major polyphagous pests infesting over 300 host fruits in tropical and subtropical habitats worldwide (Chen and Ye, 2007). In 1912, the first record of this species was traced in Taiwan. Presently B. dorsalis is widely distributed in Asia-pacific region (Ye and Liu, 2005; Mahmood and Mishkatullah, 2007).

The meteorological factors including temperature, relative humidity, photoperiod, rainfall, wind etc. have great influence on the abundance of fruit flies round the year (Chen and Ye, 2007). B. dorsalis has a strong correlation with the local temperatures which plays important role in regulating its population abundance. (Jiang et al., 2001; Liu and Ye, 2006). To develop an effective integrated pest management (IPM) program, it is important to understand the year round population fluctuation of a pest with respect to metrological factors. Sex attracting pheromone trap is a good tool for monitoring the population trend of fruit flies (Alyokhun et al., 2000). Such pheromone traps have been extensively used in many countries to assess the abundance of fruit fly population (Marwat and Baloch, 1986; Gillani et al., 2002; Abro et al., 2020). The importance of methyleugenol is well documented in attracting B. zonata and B. dorsalis males and hence the toxicant mixture of this attractant and insecticide can be used in traps for monitoring population dynamics of these species (Chen et al., 2006; Chen and Ye, 2007; Mahmood and Mishkatullah, 2007). The present study was planned to record the population trend of B. zonata and B.

June 2021 | Volume 34 | Issue 2 | Page 267

*dorsalis* year round in relation to environmental factors such as temperature, relative humidity, photoperiod, rainfall etc.

## **Materials and Methods**

The current study was conducted at the experimental farm i.e. mango and guava orchards of Nuclear Institute of Agriculture (NIA), Tandojam by installing traps containing methyl eugenol as bait in guava (Aug, 2018 to Mar, 2019) and mango (Apr-Jul, 2019) orchards. The guava orchard was approximately two hectares whereas the mango orchard covered an area of almost four hectares. The fruit fly traps used in the experiment were made up of 1.5 liter of transparent plastic jars (8 x 4 inch) by making two holes, one in the bottom and the other in the lid. About 3 inches of PVC pipe of one inch diameter was fitted in these holes to allow entry of fruit flies and prevent their escape (Figure 1). A binding wire was also fixed on PVC pipe on the lid side for holding the cotton swab inside the trap. The toxicant mixture of sex pheromone (95% methyl eugenol + 5% Thiodan insecticide) was applied to the cotton swabs. The lid of each trap was removed and the cotton swabs were fixed in the metal wire on PVC pipe so that they were kept suspended in the middle of the traps after closing the lid. All the traps were suspended in the fruit orchards on trees with the help of metal wire (@ 20 traps/ha) at a height of about 2 m from soil and at appropriate distance from each other. The cotton swab was replenished after every 15 days with fresh ones. The male flies of B. zonata and B. dorsalis caught in the traps were removed, separated and counted at fortnightly interval. The same data were then transformed into mean number of flies/ trap (ten traps/observation) for further analysis and correlation with metrological parameters.

#### Statistical analysis

Data recorded on the population dynamics of fruit fly, *Bactrocera* species in fruit orchards of mango and guava were first transformed to  $\sqrt{x+0.5}$  values to stabilize the variance. The resulting means were then subjected to analysis of variance (one-way ANOVA). Multiple omparisons among the means were done through Tukey's HSD test (P < 0.05). Data regarding various meteorological parameters such as temperature (minimum and maximum), relative humidity, rainfall, sunshine were obtained from Regional Agro-metrological Centre Tandojam. Correlation of *B. zonata* and *B. dorsalis* with individual



weather parameters was computed through StatSoft Statistica 10.



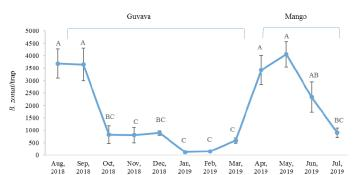
Figure 1: Mehyl eugenol baited-trap installed on guava tree by metal wire.

#### **Results and Discussion**

#### Population trend of B. zonata

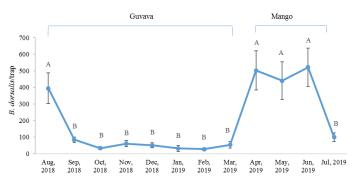
The highest mean number of B. zonata (3690.57/ trap) was captured in August, 2018 (Figure 2) in guava orchard (mean of 2 observations from traps replenished at fortnightly interval) where temperature ranged between 38.2-27.49 °C with R.H. 62.2% and sunshine 8.44 h (Figure 4). It was followed by male catches of 3652.13/trap in the next successive month of September (minimum temperature 22.54°C, maximum temperature 36.83°C, R.H. 61.25% and sunshine 8.64 h). From October onward up to February, population of B. zonata tended to decline with the lowest catches (122.5 and 152.8 flies/trap, respectively) in Jan and Feb, 2019 with minimum temperature of below 20°C. Population buildup appeared to start in March which suddenly rose up to 3428.2 flies /trap in April and 4062.8 flies/trap in May in mango. In June 2019, again there was found a notable decline in population which was further reduced to 899.8 flies/trap in July (Figure 2). Correlation matrix reflected that there was significantly strong positive relationship between the incidence of B. zonata and maximum and minimum temperature and sunshine hours (Table 1). However, R.H. and rainfall were found to have negative correlation with *B. zonata* captures. The R.H. ranged between 40-61% in all the months and hence did not appear to have any significant impact on population buildup. Results regarding multiple linear regression models revealed that minimum temperature was directly associated with population dynamics of peach fruit fly B. zonata with percent impact of 28.5 whereas maximum temperature, R.H, sunshine and rainfall showed to have non-significant influence on

June 2021 | Volume 34 | Issue 2 | Page 268

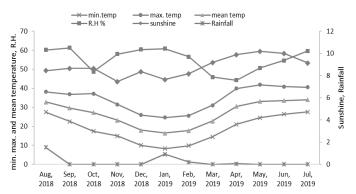


population dynamics of the pest (Table 2).

**Figure 2:** Population trend of B. zonata (mean  $\pm$ SE) round the year in guava and mango orchards. Means followed by different letters are significantly different at P < 0.05.



**Figure 3:** Population trend of B. dorsalis (mean  $\pm$ SE) round the year in guava and mango orchards. Means followed by different letters are significantly different at P < 0.05.



**Figure 4:** *Meteorological data (min. max. mean temperature, RH, Sunshine and Rainfall).* 

#### Population trend of B. dorsalis

Prevalence of *B. dorsalis* was found to be far below than that of *B. zonata*. In guava orchard *B. dorsalis* catches was 394.625 flies/trap in August, 2018 which was then suddenly dropped and fluctuated between 84.2 and 26.53 from September, 2018 to March, 2019 (Figure 3). In mango orchard, an increasing trend in population was observed from April onward with highest catches of 521.4 flies/trap in June with minimum temperature of 26.33 °C, maximum temperature of. 40.865°C, R.H. 54.63% and sunshine of 10 h (Figure 4). In July, when the mango crop was

#### Seasonal abundance of fruit fly, Bactrocera species

almost over, population tended to drop again with a catches of 98.8 flies/trap. Correlation analysis of *B. dorsalis* abundance with respect to meteorological data revealed a significantly positive correlation of monthly captured flies with all the climatic factors such as maximum temperature, minimum temperature, R.H. and sunshine duration except the mean monthly rainfall (Table 1). Regression models for *B. dorsalis* displayed that sunshine hours and minimum and maximum temperatures had a substantial impact on the population fluctuation of the fruit fly with percent impact of 17.9, 10.4 and 17.1 respectively. Whereas R.H and rainfall were found to have no impact on the population buildup of the flies (Table 2).

Population of both the species highly fluctuated round the year. *B. zonata* appeared to be the most abundant species both in mango and guava orchards compared to *B. dorsalis*. Our study revealed that *B. zonata* showed higher activity from August to September in guava and April to May in mango with moderate population in June. Similarly, *B. dorsalis* incidence was found to be higher in August in guava whereas from April to June in mango. Higher occurrence of fruit flies in these months could be attributed to favorable weather conditions and availability of hosts. Similar studies conducted in India also reported a higher population trend of *B. zonata* in June (Agarwal and Kumar, 1999) whereas that of *B. dorsalis* in July (Makhmoor and Singh, 1998). Likewise, Gillani *et al.* (2002)

**Table 1:** Correlation and regression values of different meteorological factors in relation to fruit fly (B. zonata and B. dorsalis) abundance.

Parameters		Overall				
		r	r <sup>2</sup>	р	Regression equation	
B. zonata	Min. Temperature	0.5337	0.284	0.0072	y = -1025.374 + 154.880 x	
	Max. Temperature	0.5132	0.263	0.0103	y = -3502.364 + 154.017 x	
	Mean Temperature	0.5306	0.281	0.0076	y = -2375.889 + 158.647 x	
	R.H (%)	-0.0568	0.792	0.0032	y = 2668.188 - 17.159 x	
	Sunshine (hours)	0.3346	0.112	0.1100	y = -3893.908 + 638.131 x	
	Rainfall	-0.2168	0.047	0.3089	y = 1845.110 - 1129.478 x	
B. dorsalis	Min. Temperature	0.4234	0.1793	0.0392	y = -122.8936 + 16.1058 x	
	Max. Temperature	0.5038	0.2538	0.0121	y = -509.443 + 19.8159 x	
	Mean Temperature	0.4691	0.2200	0.0208	y = -312.0851 + 18.3835 x	
	R.H (%)	0.4223	0.1783	0.0398	y = 1081.9653 – 16.718 x	
	Sunshine (hours)	0.6979	0.4871	0.0001	y = -1373.0549 + 174.458 x	
	Rainfall	-0.1301	0.0169	0.5447	y = 172.5618 - 88.8174 x	

Table 2: Multiple linear regression models between B. zonata and B. dorsalis catches and weather factors.

Regression equations	<b>R</b> <sup>2</sup>	Impact	Р
B. zonata			
$Y = -1025 + 155X_1^*$	28.5	28.5	0.007
$Y = -1411 + 135X_1 + 22X_2$	28.5	0	0.029
$Y = -2990 + 102X_1 + 60X_2 + 16.0X_3$	28.7	0.2	0.075
$Y = -4668 + 88X_1 + 63X_2 + 28X_3 + 132X_4$	28.8	0.1	0.147
$Y = -4750 + 86X_1 + 62X_2 + 30X_3 + 139X_4 - 183X_5$	28.9	0.1	0.249
B. dorsalis			
$Y = -123 + 16.1X_1$	17.9	17.9	0.039
$Y = -823 - 20.2X_1 + 39.6X_2$	28.3	10.4	0.031
$Y = 418 + 5.7X_1 + 9.8X_2 - 12.6X_3$	32.4	4.1	0.046
$Y = -1637 - 11.2X_1 + 14.3X_2 + 1.6X_3 + 162X_4$	49.5	17.1	0.009
$Y = -1602 - 10.3X_1 + 15.1X_2 + 0.4X_3 + 159X_4 + 77X_5$	50.5	1.0	0.018

 $x_1$ ; minimum temperature;  $x_2$ ; maximum temperature;  $x_3$ ; Relative humidity;  $x_4$ ; Sunshine;  $x_5$ ; rain fall; Y: number of fruit flies.

reported B. dorsalis occurrence in April with peak population in August. The population of both species tended to increase as fruit ripening started (Mwatawala et al., 2006) which suggests that presence of fruits in general and their ripening in particular also had a direct impact on the occurrence of flies (Abdel-Galil et al., 2010; Khan and Naveed, 2017). Similar results have also been reported by Aluja et al. (1996) who found direct relation of fruit fly abundance with the availability of host fruits. The length of fruiting period also indicated a significant influence on the occurrence of both the Bactrocera species (Ye, 2008). Moreover, volatiles from ripened fruit serves as a mean to attract more flies to the orchards. In both fruit orchards population of Bactrocera species tended to suddenly decline after the fruits being harvested (Drew and Hooper, 1983). The same could also be linked with to the onset of winter where a very little catches of fruit flies was witnessed from October to February (Dalia et al., 2014). This decline trend in population density was evidently due to harsh environmental conditions and unavailability of hosts. The increasing trend from March onward could be related to the abundance of fruits and favorable weather factors as stated earlier (Vayssières et al., 2005; Win et al., 2014; Khan and Naveed, 2017). Our results also partially tally to that of Mahmood and Mishkatullah (2007) who reported a decline trend in the occurrence of Bactrocera species from November onward up to February and an increasing tendency starting in March to August with peak of the incidence in July and August.

The abiotic factors of the environment showed a significant effect on the abundance of fruit flies. The correlation matrix revealed that there was a significantly positive correlation between the population of B. zonata and temperature (minimum and maximum) and sunshine hours. Khan and Naveed (2017) observed positive correlation between temperature and B. zonata population however no correlation of sunshine hours and relative humidity was found on the population. The correlation analysis of B. dorsalis with respect to meteorological data revealed a significantly positive relation of monthly captured flies with all the climatic factors except the mean monthly rainfall. However, contrary to this, Vayssières et al. (2015) stated that the seasonal occurrence of fruit flies is mainly correlated with the rainfall. Minimum temperature especially lower than 20 °C appeared to have been critical for the survival of the pest as a very small number of both Bactrocera species was observed. The positive connection of temperature with the fruit fly abundance was also described by Kannan and Venugopala (2006). Similarly, Amice and Sales (1997) also reported that temperature had a significant impact on the occurrence of fruit flies. Whereas Bota *et al.* (2018) described that temperature together with rainfall have a synergistic effect on the population fluctuation of fruit fly.

# **Conclusions and Recommendations**

In conclusion of the present research findings, population of *B. zonata* and *B. dorsalis* highly fluctuated round the year in mango and guava orchards. *B. zonata* appeared to be the most abundant species in both orchards as compared to *B. dorsalis*. Furthermore, availability of host fruits combined with meteorological factors especially minimum and maximum temperatures are the main factors that have significant influence on the year round fluctuation of fruit flies population.

#### **Novelty Statement**

In current scenario of climate change and its impact on the abundance of different insect species, it is highly important to have relevant data on the population fluctuation of different insect species from time to time. In this regard, we studied the seasonal abundance of two fruit fly species, *Bactrocera zonata* and *B. dorsalis* with respect to environmental factors in Hyderabad region. This paper provide novel data on population trend of fruit fly species with respect to meteorological data in Hyderabad region of Sindh. The study would be helpful in timely initiating various control tactics for fruit fly management in orchard agro-ecosystem of Sindh.

### Author's Contribution

**Muhammad Hamayoon Khan:** Conceived the idea, conducted experiment, wrote the article and did overall management of the article.

**Niaz Hussain Khuhro:** Technical Input at every step, methodology.

Muhammad Awais: Data collection.

Muhammad Usman Asif: Did SPSS analysis.

**Raza Muhammad**: Critical review, improved technical writing.

#### Conflict of interest

The authors have declared no conflict of interest.



Seasonal abundance of fruit fly, Bactrocera species

OPEN DACCESS References

- Abdel-Galil, F.A., M.A. Amro, A.S.H. Abdel-Moniem and O.O. El-Fandary. 2010.
  Population fluctuations and interspecific competition between Tephritid flies attacking fruit crops in the New Valley oases, Egypt. Arch. Phytopathol. Pl. Protect., 43: 647-659. https://doi.org/10.1080/03235400802021272
- Abro, Z.A., N. Baloch, R.M. Memon, N.H. Khuhro and Q.A. Soomro. 2020. Population variations of fruit flies, *Bactrocera* spp. in mango orchards of Hyderabad and Larkana Sindh. Pure Appl. Biol., 9(1): 949–955. https://doi.org/10.19045/ bspab.2020.90099
- Agarwal, M.L. and P. Kumar. 1999. Effect of weather parameters on population dynamics of peach fruit fly, *Bactrocera zonata* (Saunders). Entomon, 24: 81–84.
- Ahmad, B., R. Anjum, A. Ahmad, M.M. Yousaf, M. Hussain and W. Muhammad. 2005.
  Comparison of different methods to control fruit fly (*Carpomyia vesuviana*) on ber (*Zizyphus mauritiana*). Pak. Entomol., 27(2): 1–2.
- Ali, I., F. Ullah, S.A. Khan. 1999. Efficacy of various insecticides and trap heights in methyl eugenol baited traps against fruitflies (*Bactrocera* spp.). Sarhad J. Agric., 15(6): 589-594.
- Aluja, M., H. Celedonio-Hurtado, P. Liedo, M. Cabrera, F. Castillo, J. Guille'n and E. Rios. 1996. Seasonal population fluctuations and ecological implications for management of *Anastrepha* fruit flies (Diptera: Tephritidae) in commercial mango orchards in southern Mexico. J. Econ. Entomol., 89: 654–667. https://doi.org/10.1093/jee/89.3.654
- Alyokhun, A.V., R.H. Messing and J.J. Duan. 2000. Visual and olfactory stimuli affect trap captures of oriental fruit flies (Diptera: Tephritidae). J. Econ. Entomol., 93(3): 644–649. https://doi. org/10.1603/0022-0493-93.3.644
- Amice, R. and F. Sales. 1997. Seasonal abundance of fruit flies in New Caledonia. In: *Management of fruit flies in the Pacific* (eds. A.J. Allwood and R.A.I. Drew), ACIAR Proc., 76: 134–139.
- Bota, L.D., B.G. Fabião, M. Virgilio, M. Mwatawala, L. Canhanga, D.R. Cugala and M. De Meyer. 2018. Seasonal abundance of fruit flies (*Diptera: Tephritidae*) on mango orchard and its relation with biotic and abiotic factors in Manica Province, Mozambique. Fruits.,

73(4): 218–227. https://doi.org/10.17660/ th2018/73.4.3

- Chen, P. and H. Ye. 2007. Population dynamics of *Bactrocera dorsalis* (Diptera: Tephritidae) and analysis of factors influencing populations in Baoshanba, Yunnan, China. Entomol. Sci., 10(2): 141–147. https://doi.org/10.1111/j.1479-8298.2007.00208.x
- Chen, P., H. Ye and L. Jianhong. 2006. Population dynamics of *Bactrocera dorsalis* (Diptera: Tephritidae) and analysis on the factors influencing the population in Ruili, Yunnan Province. Acta Ecol. Sin., 26(9): 2801–2808. https://doi.org/10.1016/S1872-2032(06)60044-9
- Dalia, Y.A.D., M.M.A. Rizk, F.A. Abdel-Galil and S.A.H. Temerak. 2014. Seasonal population trend of the peach fruit fly (PFF), Bactrocera zonata (Saunders) (Diptera: Tephritidae), in Assiut, Northern Upper Egypt. Arch Phytopathol. Pflanzenschutz., 47(10): 1158– 1165. https://doi.org/10.1080/03235408.2013 .833367
- Drew, R.A.I. and G.H.S. Hooper. 1983. Population studies of fruit flies (Diptera: Tephritidae) in South East Queensland. Oecologia, 56: 153– 159. https://doi.org/10.1007/BF00379685
- Gillani, W.A., T. Bashir and M. Ilyas. 2002. Studies on population dynamics of fruit flies (Diptera: Tephritidae) in guava and nectrin orchards in Islamabad. Pak. J. Biol. Sci., 5(4): 452–454. https://doi.org/10.3923/pjbs.2002.452.454
- Jiang, X.L., W.Z. He and S. Xiao. 2001. Study on the biology and survival of *Bactrocera dorsalis* in the border region of Yunnan. J. Southwest Agric. Univ., 23(6): 510–517.
- Kannan, M. and R.N. Venugopala. 2006. Ecologicoal studies on mango fruit fly, *Bactrocera dorsalis* Hendel. Ann. Pl. Prot. Sci., 14: 340–342.
- Khan, M.H., N.H. Khuhro, M.Awais, R.M. Memon and M.U. Asif. 2020. Functional response of the pupal parasitoid, *Dirhinus giffardii* towards two fruit fly species, *Bactrocera zonata* and *B. cucurbitae*. Entomol. Gen., 40(1): 87-95. https:// doi.org/10.1127/entomologia/2020/0878
- Khan, M.H., N.H. Khuhro, M. Awais, R.M. Memon and W. Akbar. 2019. Assessment of the parasitism potential of three parasitoids of fruit fly, *Bactrocera* spp. (Diptera: Tephritidae) under laboratory conditions. Pure Appl. Biol., 8(2): 1579–1587. https://doi.org/10.19045/

June 2021 | Volume 34 | Issue 2 | Page 271

# 

bspab.2019.80099

- Khan, R.A. and M. Naveed. 2017. Occurrence and Seasonal Abundance of Fruit Fly, *Bactrocera zonata* Saunders (Diptera: Tephritidae) in Relation to Meteorological Factors. Pak. J. Zool., 49(3): 999–1003. https://doi.org/10.17582/ journal.pjz/2017.49.3.999.1003
- Liu, J.H. and H. Ye. 2006. Effects of light, temperature and humidity on the flight activities of the Oriental fruit fly, *Bactrocera dorsalis*. Chinese Bull. Entomol., 42: 211–214.
- Mahmood, K. and Mishkatullah. 2007. Population dynamics of three species of genus *Bactrocera* (Diptera: Tephritidae: Dacinae) in BARI, Chakwal (Punjab). Pak. J. Zool., 39(2): 123– 126.
- Makhmoor, H.D. and S.T. Singh. 1998. Effect of concentration of methyl eugenol for the control of guava fruit fly, *Dacus dorsalis* Hedel in guava Orchard. Ann. Pl. Prot. Sci., 6: 165–169.
- Marwat, N.K. and U.K. Baloch. 1986. Methyl eugenol, a male fruit fly sex- attractant. Pak. J. Agric. Res., 7: 228–234.
- Marwat, N.K., N. Hussain and A. Khan. 1992. Suppression of population and infestation of *Dacus* spp. by male annihilation in guava orchard. Pak. J. Zool., 24: 82-84.
- Mwatawala, M.W., M. De Meyer, R.H. Makundi and A.P. Maerere. 2006. Biodiversity of fruit flies (Diptera: Tephritidae) in orchards in different agroecological zones of the Morogoro region, Tanzania. Fruits, 61: 321–332. https:// doi.org/10.1051/fruits:2006031
- Peck, S.L. and G.T. McQuate. 2004. Ecological Aspects of *Bactrocera latifrons* (Diptera: Tephritidae) on Maui, Hawaii: Movement and host preference. Environ. Entomol., pp. 33. https://doi.org/10.1603/0046-225X-33.6.1722
- Permalloo, S., S.I. Seewooruthun, A. Joomaye, A.R. Soonnoo, B. Gungah, L. Unmole and R. Boodram. 1998. Repot on area wide control of fruit flies in Mauritius. In: J.A. Lalouette, D.Y. Bachraz, N. Sukurdeep, B.D. Seebaluck (eds) Proceedings of the 2<sup>nd</sup> annual meeting of agricultural scientists. Food Agric. Res. Council, Réduit, pp. 203–210.
- Rasool, B., M. Rafique, M. Asrar, R. Rasool, M.
  Adeel, A. Rasul and F. Jabeen. 2017. Host preference of *Bactrocera* flies species (Diptera: Tephritidae) and parasitism potential of *Dirhinus giffardii* and Pachycropoideus

vindemmiae under laboratory conditions. Pak. Entomol., 39(1): 17–21.

- Sarwar, M., 2015. Quarantine treatments for mortality of eggs and larvae of fruit flies (Diptera: Tephritidae) invading fresh horticulture Perishable Produces. Int. J. Anim. Biol., 1(5): 196–201.
- Stephens, A.E.A., D.J. Kriticos and A. Leriche. 2007. The current and future potential geographical distribution of the oriental fruit fly, *Bactrocera dorsalis* (Diptera: Tephritidae). Bull. Entomol. Res., 97(4): 369–378. https:// doi.org/10.1017/S0007485307005044
- Vargas, G., L.A. Gómez and J.P. Michaud. 2015. Sugarcane stem borers of the Colombian Cauca River Valley: pest status, biology and control. Fla. Entomol., 98(2): 728–735. https://doi. org/10.1653/024.098.0249
- Vayssières, J.F., G. Goergen, O. Lokossou, P. Dossa and C. Akponon. 2005. A new *Bactrocera* species in Benin among mango fruit fly (Diptera: Tephritidae) species. Fruits, 60: 371–377. https://doi.org/10.1051/fruits:2005042
- Vayssières, J.F., M. De Meyer, M. Ouagoussounon, A. Sinzogan, A. Adandonon, S. Korie, R. Wargui, F. Anato, H. Houngbo, C. Didier, H. De Bon and G. Goergen. 2015. Seasonal abundance of mango fruit flies (Diptera: Tephritidae) and ecological implications for their management in mango and cashew orchards in Benin (Centre and North). J. Econ. Entomol., 108(5): 2213– 2230. https://doi.org/10.1093/jee/tov143
- White, I.M. and M.M. Elson-Harris. 1992. Fruit flies of economic significance: their identification and bionomics. C.A.B. International, U.K, pp. 601.
- Win, N.Z., K.M. Mi, T.T. Oo, K.K. Win, J. Park and J.K. Park. 2014. Occurrence of fruit flies (Diptera: Tephritidae) in fruit orchards from Myanmar. Korean J. appl. Ent., 53: 323–329. https://doi.org/10.5656/KSAE.2014.06.0.011
- Ye, H. and J. Liu. 2005. Population dynamics of the oriental fruit fly, *Bactrocera dorsalis* (Diptera: Tephritidae) in the Kunming area, southwestern China. Insect Sci., 12: 387–392. https://doi.org/10.1111/j.1005-295X.2005.00048.x
- Ye, H., 2008. Distribution of the oriental fruit fly (Diptera: Tephritidae) in Yunnan province. Insect Sci., 8(2): 175-182. https://doi. org/10.1111/j.1744-7917.2001.tb00483.x